
## **ANNUAL REPORT**

# 2017-18

### (ENGLISH VERSION)



NATIONAL INSTITUTE OF TECHNICAL TEACHERS TRAINING AND RESEARCH CHENNAI – 600 113

#### FROM THE DIRECTOR



The National Institute of Technical Teachers Training and Research (NITTTR), Chennai is glad to present the collective efforts in the quest of excellence in technical education through various activities of the Institute in the form of Annual Report for the year 2017-18. This report reflects the accomplishments made in the areas of technical teachers training (for Polytechnics/Engineering colleges), research, curriculum development, overseas training programmes and industry collaboration along with other similar activities by the dedications of our faculty members. This report also

incorporates the Vision, Mission and Objectives of the Institute and its functions, co-ordination with State, Regional and National level bodies and activities undertaken by the Institute under various National Schemes.

We are always striving to take advantage of technological developments that can make our training programmes more effective and accessible to our teachers nationwide. We recognize that not all the faculty members have the same access to technology, so we are careful to integrate the latest technological developments into our training, without making our training inaccessible or unaffordable for anyone. The continuous upgradation of laboratory and instructional facilities assure the participants a rewarding learning experience and change in environment. The year, 2017-2018 represented another period of expansion and developmental activities of the institute. During this year the following were achieved:

- Training of 3126 technical teachers from 180 courses for polytechnics and 1375 technical teachers from 29 engineering colleges;
- Training of 252 teachers, policy makers and educational administrators from 45 countries through 12 Overseas Training Courses;
- Doctoral Degree awarded to 5 candidates;
- Curriculum revision of 22 programmes consisting of 355 courses; and
- Development of 64 instructional resources (print type materials and videos)

Although we train many thousands of individuals worldwide, perhaps the most gratifying part of our work at NITTTR, Chennai is when we hear directly from participants their experience/feedback of knowledge gained and staying environment in NITTTR, Chennai campus. They participate in discussions and suggest improvements in all aspects and based on which we set our commitment and broad vision in our future programmes.

The Institute has received guidance and direction from Prof. Dr. Allam Appa Rao, Chairman, BoG, and other eminent members of the BoG, as well as the Secretary, Joint Secretary, Deputy Secretary and other officials from the Ministry of Human Resource Development, Govt. of India. I see this opportunity to express our gratefulness towards them. I would also like to thank all those who inspired and encouraged us in our search for quality in technical education through moulding the technical teachers for effective teaching during this year. I hope and assure that the Institute will continue to attain higher levels of achievements in the years to come.

#### DIRECTOR

#### **TABLE OF CONTENTS**

#### PART - I ACTIVITY REPORT

1.0	PREAMBLE	1
2.0	OBJECTIVES	2
3.0	FOCUS OF ACTIVITIES DURING 2017-2018	3
4.0	FACULTY DEVELOPMENT PROGRAMMES	5
4.1	LONG-TERM TRAINING PROGRAMMES	5
4.1.1	DOCTORAL RESEARCH PROGRAMME	5
4.1.2	OVERSEAS TRAINING COURSES (OTC)	6
4.2	SHORT-TERM TRAINING PROGRAMMES	11
4.2.1	POLYTECHNIC COLLEGE PROGRAMMES	11
4.2.2	ENGINEERING COLLEGE PROGRAMMES	18
4.2.3	INDUSTRIES AND OTHER ORGANISATION PROGRAMMES	21
4.2.4	SPONSORED TRAINING PROGRAMMES	22
4.2.5	IN-COUNTRY PROGRAMME	24
4.3	MEMORANDUM OF UNDERSTANDING	25
4.4	SEMINAR/SYMPOSIUM/CONFERENCE/WORKSHOPS CONDUCTED	26
5.0	CELEBRATION OF NATIONAL DAYS	31
6.0	CURRICULUM DEVELOPMENT	34
7.0	INSTRUCTIONAL MATERIALS DEVELOPMENT	34
8.0	INSTRUCTIONAL MEDIA DEVELOPMENT	34
9.0	RESEARCH AND CONSULTANCY PROJECTS	34
10.0	LABORATORY UPGRADATION	36
11.0	SWAYAM PROJECT	37
12.0	SCHEME OF COMMUNITY DEVELOPMENT THROUGH POLYTECHNICS	38
13.0	INTEGRATING PERSONS WITH DISABILITIES INTO THE MAIN STREAM OF TECHNICAL AND VOCATIONAL EDUCATION.	39
14.0	IMPLEMENTATION OF THE USE OF HINDI LANGUAGE	41
15.0	FACULTY NEWS	42
16.0	ACKNOWLEDGEMENTS	45
17.0	BOARD AND SUB-COMMITTEES	46

1.0 PREAMBLE

he National Institute of Technical Teachers Training and Research (NITTTR) Chennai was established as an autonomous institute by the Ministry of Human Resource Development (MHRD), Government of India in the year 1964 to improve the quality of technical education system in India and in the southern region in particular. Within this mandate, the institute takes initiatives to offer need based human resource development programmes through appropriate modes and develop curricula and instructional resources. It also fosters research in core engineering areas and also in the inter-disciplinary areas of engineering education and offers consultancy services for the total development of engineering colleges, polytechnics, vocational institutions, industry, service sector and the community at large.

In carrying out the above mandate, the institute collaborates with national and international institutes, universities and other agencies interested in and / or deriving benefits from the technical education and training.

#### VISION

The NITTTR, Chennai envisions to be a leading institute in promoting excellence in Technical Education Systems by planning, designing, developing, implementing and evaluating quality training programmes, learning resources and research/consultancy projects for technical educational institutions, industry and community.

#### **Our Short Vision Statement:**

"Promoting Excellence in Technical Education"

#### MISSION

The NITTTR, Chennai is a resource institution established by the Government of India for quality improvement of technical education in the southern region of the country in particular.

The following are the elements of Mission towards which the institute is committed to work:

To offer quality, flexible, relevant and cost-effective training programmes for technical teachers in various modes.

- To demonstrate leadership by organising dynamic and leading edge programmes to meet the changing needs of the industry and the community.
- To develop into an Institute of National Importance (INI) in order to provide effective and efficient services to the technical teachers.
- To help in solving problems in engineering education through research, development and extension activities.
- To establish and foster collaboration with the industry, state, national and international institutes, universities and other agencies committed to the development of technical education in the Country.

#### **CORE VALUES**

The following are the core values for our service to technical teachers and in turn to students.

- Quality Education and Training
- Teamwork
- Staff Development for Continuous Learning
- Openness and Transparency
- Clientele Focus
- Social Responsibility

#### 2.0 OBJECTIVES

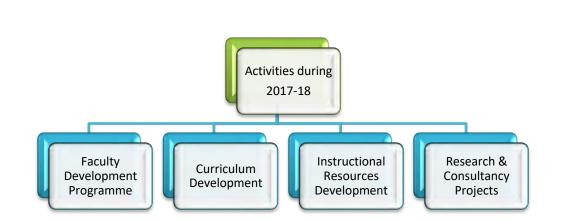
The objectives of the institute are:

- ✓ To act as a centre for offering quality training programmes for technical teachers as per needs of the cliental system, covering the entire gamut of technical education including engineering colleges, polytechnics and management education, at regional and national levels.
- ✓ To arrange for training of technical personnel in industries on a collaborative education plan.
- ✓ To undertake systemic research to provide inputs for the development of technical education training systems and their management.
- ✓ To undertake and guide research for development of innovative methods, processes and practices for improvement of teaching-learning environment in technical institutions.
- ✓ To design new instructional systems and strategies for production of multimedia learning materials.

- ✓ To develop and disseminate learning resources like textbooks, laboratory manuals, video programmes, computer assisted instructional multimedia packages to technical institutions and other organisations.
- ✓ To offer programmes for technical teachers in distance learning mode using state-of-the-art technologies.
- ✓ To offer courses / programmes for technical and vocational teachers to suit overseas demand especially from SAARC & ASEAN countries.
- ✓ To institute awards, fellowships, scholarships, prizes and medals.
- ✓ To collaborate with the community and industries in organizing continuing and non-formal vocational education programmes and providing extension and consultancy services.
- ✓ To undertake consultancy project for industry and technical institutions/organisations.
- ✓ To strengthen extension centres of the institute in different states with the approval of Govt. of India, for serving the specific needs of each State.
- ✓ To provide support services to Government of India schemes related to technical and vocational education system and as entrusted by the MHRD, Government of India, from time to time.
- To cooperate with educational or other institutions in any part of the world having similar objectives wholly or partly similar to those of the institute by exchange of teachers and scholars and generally in such manner as may be conducive to their common objects.
- ✓ To develop e-content and MOOCs on Teacher Education under the MHRD SWAYAM project. The NITTTR, Chennai is the national coordinator for this project.

#### 3.0 FOCUS OF ACTIVITIES DURING 2017-2018

The institute periodically reorients its programmes and activities to proactively respond to the changing needs of the clientele system. During the year 2017-2018, the institute undertook programmes, projects and activities under four major areas namely: (i) Faculty Development Programme; (ii) Curriculum Development; (iii) Instructional Resources Development; and (iv) Research and Consultancy Projects.



The institute focused on the following activities during the year 2017-2018:

- Training of teachers of engineering colleges, polytechnics and personnel from industry and professionals through short-term courses in areas like engineering and technology, instructional design and delivery, technology enabled teaching-learning, accreditation, outcome based education, human resource development, student psychology, guidance and counselling, curriculum development and entrepreneurship development.
- 2. Conducting seminars/conference/symposium/workshops for professional development of teachers.
- 3. Developing research capabilities in teachers of engineering colleges, polytechnics and personnel from industries through inter-disciplinary research leading to Ph.D.
- 4. Providing expertise to overseas participants through specially designed training programmes.
- 5. Developing curricula for new technical programmes and revising the curricula of existing programmes.
- 6. Developing/revising instructional resources (materials and media) needed for effective implementation of polytechnic and engineering college curricula.
- 7. Undertaking research and development projects relevant to technical education system.
- 8. Developing e-content on teacher education under SWAYAM platform.
- 9. Providing consultancy services for the effective implementation and monitoring of the following schemes / projects:
  - a. Scheme of community development through polytechnics
  - b. Sub-Mission on polytechnics
    - Upgrading infrastructure of existing polytechnics
  - c. Project for Persons With Disabilities (PWDs)
  - d. Unnat Bharat Abhiyan (UBA)
  - e. Expert committee visit to facilitate accreditation
  - f. Technical and consultancy service in the area of engineering / technology
  - g. Need based human resource development programmes and projects for Industries, Govt. Departments and Service Organizations

#### 4.0 FACULTY DEVELOPMENT PROGRAMMES

Faculty development programmes for teachers of engineering colleges and polytechnics is a priority area of the institute. In recognition of this, the institute planned and conducted a variety of short-term and long-term training programmes for teachers and staff of the polytechnics, engineering colleges as well as teachers from overseas to enable them to acquire competencies relevant to their respective areas of work.



#### 4.1 LONG-TERM TRAINING PROGRAMMES

#### 4.1.1 DOCTORAL RESEARCH PROGRAMME

The institute continued vigorously to promote educational research programmes and encourage technical teachers, working personnel from industries and other education sectors to undertake research work in the areas of Engineering Education (Inter-disciplinary). The institute is a recognized Doctoral research centre by the University of Madras and Anna University, Chennai.

So far a total number of 85 scholars have been awarded Ph.D. degree in Engineering Education under the University of Madras. As on date, 19 candidates are pursuing Ph.D. in this Institute. During this year, four scholars were awarded Ph.D. (Table 1) and four enrolled in Ph.D. in Engineering Education by the University of Madras, and one enrolled in Ph.D. in Civil Engineering by the Anna University.

S.	Name of the candidate	Title of the Thesis	Supervisor from NITTTR,	Date of
No.	& Full-Time/Part-Time		Chennai	Viva Voce
1.	Shri. S. Mohan Part-time	Impact of Learning Java Design Patterns on the Design Competency of Computer Science and Engineering Studies.		21.09.2017

#### Table 1: Ph.D. Degree awarded to Research Scholars, 2017-2018

S. No.	Name of the candidate & Full-Time/Part-Time	Title of the Thesis	Supervisor from NITTTR, Chennai	Date of Viva Voce
2.	Shri. V. Kamalakkannan Part-time	Evaluation of the Curriculum of Diploma Programme in Leather Technology conducted in Tamil Nadu state in India.	Dr. D. Brahadeeswaran Former Professor and Head, Department of Policy Planning & Educational Research.	12.12.2017
3.	Ms. P.Kurinchi Part-time	Development of a Diploma Programme in Computer Animation Engineering for Polytechnic College in Tamil Nadu to meet the Human Resource Needs of Indian Animation Industry.	Dr. V.Thanikachalam Former Professor & Head, Centre for International Affairs.	22.01.2018
4.	Ms.S.Sheeba Rani Ganamalar Part-time	Study of Effectiveness of M.E (Post Graduate) Programme in Embedded System Technologies and Suggest a Model for Curriculum Improvement	Dr. V.Thanikachalam Former Professor & Head, Centre for International Affairs.	24.01.2018


#### 4.1.2 OVERSEAS TRAINING COURSES (OTC)

During the year 2017-2018, the institute organized twelve training programmes for the overseas participants under the ITEC (Indian Technical & Economic Cooperation) schemes. Around 252 participants from 45 Countries (Table 2 & Table 3) attended the programme during this academic year.



They are fully-funded by the Ministry of External Affairs, Government of India, for training civilians from 161 countries in Asia, East Europe (including former USSR), Central Asia, Africa, and Latin America, the Caribbean as well as Pacific and Small Island countries. As a result, NITTTR Chennai is actively involved in conducting

specially designed training programmes under ITEC schemes for the past 36 years and there is now a great visibility and growing awareness among other countries about the competence and service provided by NITTTR Chennai. Over the years, the technical and economic assistance programme of the Ministry of External Affairs, Govt. of India has generated immense goodwill and substantive cooperation among the developing countries of the world. The Centre for International Affairs carries out the overall management of the programmes, with the respective coordinators taking care of the academic aspects.



Countries	No. of Participants Attended	Countries	No. of Participants Attended	Countries	No. of Participants Attended
AFGHANISTAN	9	KYRGYZSTAN	3	SIERRA LEONE	1
BANGLADESH	50	LAOS	1	SLOVAK REPUBLIC	1
BHUTAN	74	LIBERIA	1	SUDAN	6
BOTSWANA	4	MALAWI	1	South SUDAN	4
COTE D'IVOIRE	2	MALI	1	SRILANKA	1
CUBA	2	MAURITIUS	5	ST. LUCIA	1
EGYPT	2	MONGOLIA	1	SYRIA	2
EL SALVADOR	1	NAMIBIA	3	TAJIKISTAN	2
ETHIOPIA	3	NEPAL	5	TANZANIA	13
FIJI	2	NIGER	2	TUNISIA	1
GAMBIA	1	NIGERIA	4	UGANDA	4
GHANA	1	OMAN	1	UZBEKISTAN	1
INDONESIA	3	PHILLIPINES	3	VIETNAM	4
IRAQ	2	RUSSIA	1	ZAMBIA	6
KENYA 6 SEYC		SEYCHELLES	3	ZIMBABWE	8
No. of Coun	tries represented	d = 45		Total candidates	252

#### Table 3: Enrolment by Nations, 2017-2018

#### **Highlights**

- → Sponsored by the Indian Technical and Economic Cooperation Scheme (ITEC) of the Ministry of External Affairs, Government of India.
- $\rightarrow$  A total of 252 participants (teachers and administrators) from 45 countries
- $\rightarrow$  Exposure to Indian culture and tradition through visits.
- → Participants felt the changes due to the scientifically designed training programme, and it is felt through their positive feedback. It exhibits the effectiveness and relevance of the programmes.
- → Assurance from the participants that they would utilize the newly acquired competencies in performing their job in their home countries.

#### Photo : Overseas Training Courses, 2017 - 2018



IT, Web Designing, English Communication Skills and Pedagogy



TVET Institute Management for Bhutan



Economic Workforce Planning for Bhutan



Women Empowerment through Technical and Vocational Education



**Educational Media Production for E-Learning** 

Information and Communication Technology (ICT) for Rural Development and Management

#### Photo : Overseas Training Courses, 2017 - 2018



Spatial Information Technology for Urban Planning and Management



Sustainable Development and Environmental Management



Design of Educational Applications using Web Technologies



**Curriculum Design and Instructional Materials Development** 



**Modern Library Practices** 



Information and Communication Technology in Education and Training

#### 4.2 SHORT-TERM TRAINING PROGRAMMES

#### 4.2.1 POLYTECHNIC COLLEGE PROGRAMMES

The institute continued to implement the Government of India's scheme of Quality Improvement Programme (QIP). The main objective of the scheme is to improve the competencies of a large number of technical teachers in a relatively short-period through short-term staff development courses of one to two weeks duration. Recognizing the need for technical teachers and other staff to enrich their knowledge and to keep themselves abreast with the latest technologies, the institute organised training courses of duration varying between one and two weeks. These training courses are continuously reviewed, modified and redesigned so that the ever expanding and changing needs of teachers are met.

The specific training need of the teachers of the polytechnics in each of the southern states were identified through need analysis survey carried out by our extension centres and the state directorates. The course details, duration and venue were finalized in programme development committee meetings held on20.02.2017, attended by the representatives of Directorates of Technical Education of the Southern States. These meetings ensured that the courses planned, designed and conducted will cater the training needs of technical teachers of the southern region. These staff development courses were organized at the institute headquarter in Chennai and its extension centres located at Hyderabad, Vijayawada, Bengaluru and Kalamaserry. The participation of experts from industries and institutions of reputes such as IITs and CSIR laboratories enriched the effectiveness of the training courses. Industrial visits formed an integral component of majority of the training courses.

During this year, the courses were conducted covering the following broad areas:

- Content updating in engineering and technology
- Basic and advanced pedagogy programme
- Induction programme
- Question paper authoring and evaluation
- Instructional content development for electronic media
- Use of free and open source softwares
- ICT Tools for teachers

- Guidance and counselling
- Life skills
- Neuro-linguistic programming
- Professional ethics and values
- Gender Issues in technical and vocational education
- NBA accreditation procedures and outcome-based education

The performance in the aforementioned areas during the year under report had been impressive as 180 courses were conducted involving a total of **3126** participants (Male:**2015**, Female: **1111**) from the polytechnics (Table- 4). State-wise distribution of polytechnic faculty trained during 2017-2018 is given in Fig 1.As on till date **77,175**technical teachers from polytechnic system have been trained through **4105**courses.

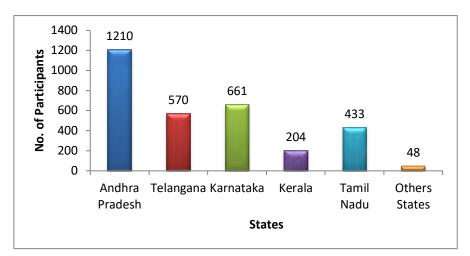


Fig 1: Number of polytechnic faculty members trained during 2017-2018

#### No. of SI. No. of TOPIC Duration Days / **Participants** No. Weeks Induction Training Programme 1. 10-21 Apr 2017 Two week 41 2. Induction Training Programme 8-19 May 2017 Two week 42 3. Induction Training Programme 8-19 May 2017 Two week 33 4. Instructional Design and Delivery System 15-20 May 2017 One week 55 5. NBA Accreditation and Preparation 16-18 May 2017 Three days 30 e-Content Development & e-Learning Methodology 22 May -6. Two week 40 in Technician Education 2June 2017 Laboratory Instruction in Digital Electronics for 29 May -7. One week 19 Teachers of ECE & CSE 2June 2017 Laboratory Instruction in Electronic Engineering for 29 May -8. One week 22 Teachers of EEE 2June 2017 9. Circuit Simulation and PCB Design using MULTISIM 5-9June 2017 One week 11 10. Student Psychology 5-9June 2017 One week 22

#### Table 4: List of Polytechnic Teachers Training Programmes 2017-2018

SI. No.	TOPIC	Duration	No. of Days / Weeks	No. of Participants
11.	e-Learning Design	5-9June 2017	One week	15
12.	Outcome Based Assessment in Civil Engineering	5-9June 2017	One week	13
13.	Computer Aided Design and Manufacturing	5-9June 2017	Two week	16
14.	Mobile Communications	5-9June 2017	One week	17
15.	Laboratory Instruction in DC Machines and Measurements for EEE	12-16 June 2017	One week	23
16.	Evolving Trends in E-Learning	12-16 June 2017	One week	21
17.	8051 Micro Controller and its Applications	12-16 June 2017	One week	16
18.	Question Paper Authoring and Evaluation	12-16 June 2017	One week	16
19.	Induction Training Programme	12-23 June 2017	Two week	23
20.	Industrial Refrigeration & A/C Systems	12-16 June 2017	One week	15
21.	Laboratory Instruction in Material Testing for Civil Engineering teachers	12-16 June 2017	One week	25
22.	Computer Applications in Project Management	19-23 June 2017	One week	10
23.	PLC and SCADA	19 June – 1 July 2017	Two week	19
24.	Basic course on PLC	19-23 June 2017	One week	9
25.	Technology Enabled Learning and Teaching	19-23 June 2017	One week	19
26.	Advanced Manufacturing Techniques	19-23 June 2017	One week	17
27.	Maintenance of Electrical Systems and testing	19-23 June 2017	One week	18
28.	Advanced course on PLC	27 June – 1 July 2017	One week	5
29.	Intellectual Property Rights for Teachers	27 June – 1 July 2017	One week	19
30.	Earthquake Resistant Structures	3-7 July 2017	One week	13
31.	CNC Machines and Programming	3-7 July 2017	One week	16
32.	Induction Training Programme	3-14 July 2017	Two week	24
33.	Educational Video Production	3-14 July 2017	Two week	14
34.	Core Java & Java EE	3-14 July 2017	Two week	10
35.	Core Java	3-7 July 2017	One week	2
36.	Outcome Based Education and its Implementation	3-7 July 2017	One week	20
37.	Sustainable Rain Water Harvesting	3-7 July 2017	One week	10
38.	Java EE	10-14 July 2017	One week	6
39.	Renewable Energy Sources	10-14 July 2017	One week	19
40.	Instructional Management	10-14 July 2017	One week	1
41.	Institutional Development and Strategic Planning	11-13 July 2017	Three days	9
42.	Outcome Based Education and its Implementation	10-14 July 2017	One week	22

SI. No.	TOPIC	Duration	No. of Days / Weeks	No. of Participants
43.	Free and Open Source Software in Civil Engineering	17-21 July 2017	One week	12
44.	Empowering Teachers with Educational Technology	17-21 July 2017	One week	19
45.	Software Engineering	17-21 July 2017	One week	12
46.	Test Engineering	17-21 July 2017	One week	18
47.	Induction Programme	17-28 July 2017	Two week	24
48.	PHP and MySQL	24-28 July 2017	One week	15
49.	Climate Change – Adaptation, Mitigation and Management	24-28 July 2017	One week	15
50.	Data Communication and Networking	24-28 July 2017	One week	20
51.	Construction Techniques and Management	24-28 July 2017	One week	17
52.	Advances in Casting and Welding	31 July - 4 Aug 2017	One week	16
53.	Computer Hardware and Networking Lab Manual Preparation	31 July - 4 Aug 2017	One week	12
54.	VHDL Programming and Implementation in FPGA	31 July - 4 Aug 2017	One week	18
55.	Outcome Based Education and its Implementation	31 July - 4 Aug 2017	One week	19
56.	Soft Skills	31 July - 4 Aug 2017	One week	28
57.	Question Paper Authoring and Evaluation	31 July - 4 Aug 2017	One week	19
58.	Instructional Model for Outcome Based Education	04 Aug 2017	One day	33
59.	Basic Course on LabVIEW Programming	7-11 Aug 2017	One week	24
60.	Computer Aided Manufacturing and Metrology	7-11 Aug 2017	One week	19
61.	Data Structure using C Programming Language - Lab Manual Preparation	7-11 Aug 2017	One week	9
62.	Outcome Based Education and its Implementation	7-11 Aug 2017	One week	13
63.	NBA Accreditation and OBE	8-10 Aug 2017	Three days	55
64.	Leadership and Management Skills	14-19 Aug 2017	One week	11
65.	Interactive Multimedia in Classroom Teaching	14-19 Aug 2017	One week	14
66.	Android Programming	14-19 Aug 2017	One week	12
67.	Induction Programme	14-26 Aug 2017	Two week	24
68.	Industrial Control using PLC, Pneumatics and LabVIEW	21-26 Aug 2017	One week	15
69.	Geographical Information System and its Applications	21-26 Aug 2017	One week	12
70.	Renewable Energy Sources	21-26 Aug 2017	One week	17
71.	Outcome Based Education and Accreditation	28-30 Aug 2017	Three days	24

SI. No.	TOPIC	Duration	No. of Days / Weeks	No. of Participants
72.	Principles and Applications of Nano Science	28 Aug – 1 Sep 2017	One week	16
73.	Graphics and Animation	28 Aug – 1 Sep 2017	One week	10
74.	Personality Development through NLP	28 Aug – 1 Sep 2017	One week	19
75.	ARM Controller LPC 2148 and its interfacing	28 Aug – 1 Sep 2017	One week	16
76.	Outcome Based Education and its Implementation	28 Aug – 1 Sep 2017	One week	18
77.	Advances in Heat Treatment and Non Destructive Testing	4-8 Sep 2017	One week	19
78.	Using Open Educational Resources in Teaching	4-8 Sep 2017	One week	13
79.	Applications in Power Electronics Engineering	4-8 Sep 2017	One week	17
80.	Induction Programme	4-15 Sep 2017	Two week	12
81.	Refrigeration and Air Conditioning	11-15 Sep 2017	One week	13
82.	Multimedia Development	11-15 Sep 2017	One week	12
83.	Linux System Administration	11-15 Sep 2017	One week	12
84.	Verilog Programming and Implementation in FPGA	11-15 Sep 2017	One week	23
85.	Life Skills Development	11-15 Sep 2017	One week	19
86.	Advanced Networking and Network Security	18-22 Sep 2017	One week	5
87.	Surveying using Total Station & GPS	18-22 Sep 2017	One week	18
88.	Non Traditional Machining	18-22 Sep 2017	One week	9
89.	Instructional Design and Delivery Systems	18-22 Sep 2017	One week	7
90.	Schematic and Simulation in PSPICE and PCB design using ORCAD	18-22 Sep 2017	One week	17
91.	Outcome Based Education and its Implementation	18-23 Sep 2017	One week	16
92.	Special Programme for Training Managers of Kerala Polytechnics	26-29 Sep 2017	Two days	49
93.	Wireless and Mobile Communication	3-7 Oct 2017	One week	7
94.	Presentation Tools for the Classroom	3-7 Oct 2017	One week	9
95.	Computer Integrated Manufacturing	3-7 Oct 2017	One week	9
96.	HRM In Technical Education	3-7 Oct 2017	One week	9
97.	Environmental Pollution control and Management	3-13 Oct 2017	Two week	10
98.	Sensor applications using MyRIO with LabVIEW	9-13 Oct 2017	One week	12
99.	Student Evaluation	9-13 Oct 2017	One week	11
100.	Open Source Digital Library Software (DSPACE)	9-13 Oct 2017	One week	23
101.	Cloud Computing	9-13 Oct 2017	One week	9
102.	Optical Communication	15-19 Oct 2017	One week	17

SI. No.	TOPIC	Duration	No. of Days / Weeks	No. of Participants
103.	PHP and MySQL	23-27 Oct 2017	One week	1
104.	Multimedia Technology	04-08 Oct 2017	One week	7
105.	Students Guidance and Counselling	23-27 Oct 2017	One week	20
106.	Desktop Publishing	1-5 Jan 2018	One week	9
107.	Gender Issues in Technical and Vocational Education	30 Oct – 3 Nov 2017	One week	8
108.	NBA Accreditation Process	30 Oct – 3 Nov 2017	One week	40
109.	Data Analytics	22-27 Jan 2018	One week	10
110.	Environmental Impact Assessment	27 Nov – 1 Dec 2017	One week	7
111.	NBA Accreditation and Preparation	21-23 Nov 2017	Three days	43
112.	Physical Fitness	13-17 Nov 2017	One week	35
113.	Python Programming	20-24 Nov 2017	One week	12
114.	Question Paper Authoring and Evaluation	29 Jan – 2Feb 2018	One week	17
115.	Instructional Graphic Design	27 Nov – 1 Dec 2017	One week	8
116.	Professional Ethics and Values	27 Nov – 1 Dec 2017	One week	14
117.	Refresher course in EC Engineering	27 Nov – 8 Dec 2017	One week	20
118.	Refresher course in EC Engineering (Theory)	27 Nov – 1 Dec 2017	One week	5
119.	e. Office and its Applications	27 Nov – 1 Dec 2017	One week	28
120.	Refresher course in EC Engineering (Practical)	4-8 Dec 2017	One week	5
121.	Pre-stressed Concrete Structures	4-8 Dec 2017	One week	15
122.	Instructional Design and Delivery System	4-8 Dec 2017	One week	11
123.	Working with Electrical CAD	4-8 Dec 2017	One week	16
124.	Thermal Power Engineering	4-8 Dec 2017	One week	12
125.	SAR Preparation for accreditation	4-6 Dec 2017	Three days	20
126.	Advanced Communications	4-8 Dec 2017	One week	17
127.	Geotechnical Engineering	4-8 Dec 2017	One week	16
128.	PLC Programming using 820 Controllers	11-15 Dec 2017	One week	12
129.	Employability Skills for Youth	11-15 Dec 2017	One week	11
130.	Learning Management System and e-Content Development	11-22 Dec 2017	Two week	26
131.	e. Office and its Applications	11-15 Dec 2017	One week	42
132.	Internet of Things	19-21 Dec 2017	Three days	18

SI. No.	TOPIC	Duration	No. of Days / Weeks	No. of Participants
133.	Web Designing	1-5 Jan 2018	One week	8
134.	Quality Management system / TQM in Technical Education	1-5 Jan 2018	One week	15
135.	Instructional Model for Outcome Based Education	1-5 Jan 2018	One week	18
136.	MATLAB Programming	1-5 Jan 2018	One week	32
137.	Electrical and Electronic Systems in Wind and Solar Energy Applications	8-12 Jan 2018	One week	13
138.	Repairs and Renovations of Structures	8-12 Jan 2018	One week	11
139.	Non-conventional Energy Sources	8-12 Jan 2018	One week	12
140.	Communication Skills	8-12 Jan 2018	One week	10
141.	e. Office and its Applications	8-12 Jan 2018	One week	35
142.	Induction Programme	8-12 Jan 2018	One week	17
143.	Digital Marketing	22-27 Jan 2018	One week	13
144.	Guidance and Counselling	22-27 Jan 2018	One week	23
145.	Strategic Planning and Institutional Development	23-25 Jan 2018	Three days	11
146.	Preparation of Evaluation Items for E-Content	29 Jan –2Feb 2018	One week	12
147.	Personality Development through NLP	29 Jan –2Feb 2018	One week	30
148.	ICT Tools for Civil Engineering Teachers	29 Jan –2Feb 2018	One week	8
149.	Special Electrical Machines and Control	29 Jan –2Feb 2018	One week	14
150.	Renewable Energy Sources	29 Jan –2Feb 2018	One week	15
151.	NBA Accreditation Based on OBE	29 Jan –2Feb 2018	One week	26
152.	Building Modeling using Revit Architecture	5-9Feb 2018	One week	18
153.	Free Software for Education	5-9Feb 2018	One week	25
154.	Advances in Welding and Manufacturing	5-9Feb 2018	One week	21
155.	NBA Accreditation Based on OBE	5-9Feb 2018	One week	18
156.	Computer Hardware and Networking	5-9Feb 2018	One week	28
157.	Renewable Energy Sources	12-16Feb 2018	One week	21
158.	Computer Applications in Structural Engineering	12-16Feb 2018	One week	15
159.	Basic Course on PLC	12-16Feb 2018	One week	19
160.	Learning Management System	12-16Feb 2018	One week	21
161.	Robotics and Mechatronics for Industrial Automation	19-23Feb 2018	One week	26
162.	MATLAB and LabVIEW Programming	19 Feb – 02Mar 2018	Two week	21
163.	MATLAB Programming	19-23Feb 2018	One week	16
164.	Learning Management System	19-23Feb 2018	One week	18
165.	Refresher course on Applied Chemistry	19-23Feb 2018	One week	26

SI. No.	TOPIC	Duration	No. of Days / Weeks	No. of Participants
166.	Energy for Rural Development	26 Feb – 02Mar 2018	One week	13
167.	Nanotechnology and Applications	26 Feb – 02Mar 2018	One week	17
168.	Soft Skills	26 Feb – 02Mar 2018	One week	33
169.	Design of RCC Structures for Newly recruited Teachers	26 Feb – 09 Mar 2018	Two week	12
170.	NBA Accreditation Based on OBE	26 Feb – 02Mar 2018	One week	27
171.	Design of Bridges and Irrigation Structures	5-9Mar 2018	One week	4
172.	Advances in Materials and Manufacturing	5-9Mar 2018	One week	15
173.	Embedded Systems using 8051 Micro Controller, Arduino and AVR Micro Controller	5-16Mar 2018	Two week	16
174.	Embedded Systems using 8051 Micro Controller	5-9Mar 2018	One week	1
175.	NBA Accreditation Based on OBE	5-9Mar 2018	One week	15
176.	Arduino and AVR Micro Controller Programming	12-16Mar 2018	One week	6
177.	Teaching Engineering Mechanics	12-16Mar 2018	One week	8
178.	Induction Programme	12-23Mar 2018	Two week	19
179.	Authoring Tools in e-Learning	19-23Mar 2018	One week	10
180.	Computer Aided Engineering	12-16Mar 2018	One week	10
			Total	3126

#### 4.2.2 ENGINEERING COLLEGE PROGRAMMES

The institute has also focused its activities to improve the quality of education in engineering colleges through training of teachers under sponsored category. Twenty nine short-term courses covering **1375** participants (Male: 812, Female: 563) covering States like Andhra Pradesh, Karnataka, Tamil Nadu &other states were organized (Table 5). State-wise distribution of engineering college faculty trained during 2017-2018 is given in Fig 2. Thus, till date, **26471** technical teachers of Engineering colleges have been trained through **652** courses. During this year the courses were conducted in the following areas:

- Instruction design and delivery system
- Student evaluation and question paper setting
- Technology enabled teaching learning process
- Instructional model for outcome based education
- > Advance pedagogy & professional development
- Instructional management and institutional development

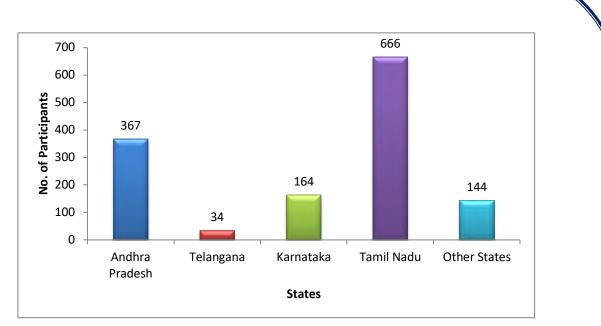


Fig 2. Number of engineering college faculty members trained du ring 2017-2018



Photo: Faculty Development Programme at VNR Vignana Jothi Institute of Engg & Tech. Hyderabad.

SI. No.	Venue	Period	No. of Days	No. of Participants
1.	Sidharth Engineering College, AP	16-18, April 2017	3	50
2.	Jeppiaar Engineering College, TN	17-22, April 2017	6	50
3.	National Institute of Technology, Karaikal, TN	22-27, May 2017	6	21
4.	National Engineering College, Kovilpatti, TN	22-27, May 2017	6	50
5.	National Engineering College, Kovilpatti, TN	28-30, May 2017	3	46
6.	National Engineering College, Kovilpatti, TN	27-29, May 2017	3	51
7.	National Engineering College, Kovilpatti, TN	28-30, May 2017	3	52
8.	National Engineering College, Kovilpatti, TN	27-29, May 2017	3	43
9.	National Engineering College, Kovilpatti, TN	27-29, May 2017	3	42
10.	MVGR College of Engineering, Vizianagaram, AP	5-10, Jun 2017	6	44
11.	Hindustan College of Engg. & Technology, Coimbatore, TN	13-18, Jun 2017	6	50
12.	Symbiosis Institute of Technology, Pune, Maharashtra	26 Jun –1 Jul 2017	6	41
13.	Anna University, Chennai, TN	8-19, July 2017	12	41
14.	Erode Sengunthar Engg. College, Perundurai, TN	24-29, July 2017	6	54
15.	Sandip university, Nasik, Maharashtra	22-24, Aug 2017	3	51
16.	Rajalakshmi Engineering College, Chennai, TN	9-11, Aug 2017	3	54
17.	Bonam Venkata Chalamayya Engineering College, Odalarevu, AP	6-11, Nov 2017	6	53
18.	Vignan's Institute of Engineering for Women, Vishakapatnam, AP	13-18, Nov 2017	6	55
19.	PRIST University, Puducherry Campus, PDY	27 Nov – 2 Dec 2017	6	52
20.	Chennai Institute of Technology, Chennai, TN	30 Nov – 2 Dec 2017	3	52
21.	Sir C.R. Reddy College of Engineering, Eluru, AP	4-9, Dec 2017	6	57
22.	VNR VignanaJothi Institute of Engineering & Technology, Hyderabad, Telangana	11-16, Dec 2017	6	34
23.	Kuppam Engineering College, Kuppam, AP	11-16, Dec 2017	6	53
24.	Siddharth Institute of Engineering & Technology, Puttur, AP	11-15, Dec 2017	5	55
25.	Ballari Institute of Technology & Management, Ballari, Karnataka	18-23, Dec 2017	6	53
<b>26</b> .	Anna University, Chennai, TN	18-29, Dec 2017	12	20
27.	CARE Group of Institutions, Trichy, TN	20-25, Jan 2018	6	40
28.	NIE Institute of Technology, Mysuru, Karnataka	1-6, Jan 2018	6	59
29.	National Institute of Engineering, Mysuru, Karnataka	1-5, Jan 2018	5	52
			Total	1375

### Table 5: List of Sponsored Engineering College Training Programmes, 2017-2018

Note: AP – Andhra Pradesh, TN – Tamil Nadu, PDY – Puducherry

#### 4.2.3 INDUSTRIES AND OTHER ORGANISATION PROGRAMMES

The institute has established good collaboration with the Government organizations and industries. The Government organization and industries are also availing the experience, expertise and resources of the institute for getting their engineers and staff trained. During 2017-2018, this institute has conducted the following three training programmes for Government organizations (Table 6):



Photo: Training Programme on Web Page Design and ARC GIS for Tamil Nadu PWD, Chennai

#### Table 6: List of Staff Training Programmes of Government & Private Organisations

Title of the Programme	Name of the Government Organization	Duration	No. of Participants
In-service training programme for newly recruited Assistant Engineers & Junior Engineers	Tamil Nadu Slum Clearance Board, Chennai.	08.05.2017 to 02.06.2017	72
Web page design and arc GIS	Tamil Nadu Public Works Department, Chennai.	20-22, February 2018 & 1-3, March 2018	15
Trainer's training programme	Air Asia India Ltd, Bengaluru.	8-12, January 2018	10
		Total	97

A total of 97 participants attended these training programmes. Thus to date, 2608 persons were trained through 119 courses.

#### 4.2.4 SPONSORED TRAINING PROGRAMMES

The following is the list of sponsored training programmes (Table 7) conducted during 2017-2018.

S.No	Title of the Programme	Sponsored by	Duration	No. of Participants	Amount (Rs)
1	Adopting Water-Energy-Food Nexus Approach in India	DST (India) and JSPS (Japan)	05.09.2017 to 09.09.2017	20	6,52,000/-
2	Entrepreneurship	NSTEDB and DST	10.07.2017 to 22.07.2017	22	2,50,000/-

#### Table 7: List of Sponsored Training Programmes Conducted, 2017-2018

## a) Knowledge Sharing International Workshop on "Adopting Water-Energy-Food Nexus Approach in India"

"Indo – Japanese" joint project funded by DST & JSPS, entitled Knowledge Sharing Workshop on "Adopting Water – Energy – Food Nexus Approach" coordinated by Prof. Dr. Sudhindra Nath Panda, Director, NITTTR ,Chennai in collaboration with Dr. Taniguchi Makoto, Deputy Director General, Research Institute for Humanity and Nature (RIHN) Kyoto, Japan. About six participants attended from Japan and 20 participants from India attended this programme which was held from 5<sup>th</sup>to 9<sup>th</sup>September 2017 at NITTTR, Chennai. The Indo-Japanese joint project covered areas of Water-Energy-Food Nexus such as: RIHN's Research and Stakeholders Engagement Activities; Tracing Synergies and Trade-off; and Practical Benefits and Challenges for Marginal Settlements in Disadvantaged Areas. Total 14 panel presentations were given by the Indian and Japan delegates.



Photo: Indo – Japan Workshop Delegates

Field visit to Cuddalore Agriculture field where sustainable agriculture is encouraged to ensure food livelihood security through Technology Application for Livelihood Improvement (TALIM) Project – Implemented by Shri. AMM Murugappa Chettiyar Research Centre, Chennai, India. Preparation of Project Proposal for funding under SATREPS was initiated.

#### b) Faculty Development Programme in "Entrepreneurship"

The faculty development programme in entrepreneurship sponsored by National Science & Technology Entrepreneurship Development Board (NSTEDB), Department of Science and Technology, Government of India, was conducted at our Institute from 10.07.2017 to 22.07.2017.

The objective of the programme is to train and develop faculty members from universities, engineering colleges and polytechnic colleges involved or likely to be involved in entrepreneurship related activities, so that they can act as 'Resource Persons' in guiding and motivating their students intended to become an entrepreneur.

The promotional activities were started on 02.06.2017 soon after the sanctioning of the project by sending the hard copy of the brochure to various premier institutions and through e-mail to the Directorates of Technical Education of all the states in India. The information has been published at our Institute website also. Forty-six applications were received for this programme. After scrutiny, 30 participants were selected and invited to participate in this programme. Finally, the programme was conducted with 22 participants from the various states of India (Gujarat-5, Maharashtra-1, Andhra Pradesh-1, Karnataka-8 &Tamilnadu-7).



Photo: Certificate Distribution in the FDP "Entrepreneurship"

The programme commenced with the formal Inauguration by Shri V. Moorthy IAS (Retd.) on 10<sup>th</sup>July, 2017. The following major aspects were covered during the conduct of the programme.

(i) Promoting Entrepreneurship – Student-led start-ups in Educational Institution; (ii) Entrepreneurial competencies and motivation; (iii) Enterprise Development Process; (iv) Financial Management; (v) IPR and Patent Registration in SSI; (vi) Information and Communication Technology for Promoting Entrepreneurship; and (vii) Role of support agencies

The inputs were imparted through lecture-cum-discussion and case studies. Successful entrepreneurs were also invited to deliver lecture for practical insights.

The participants were visited the following Industries / Institutions and had interaction with experts.

(i) Qmax Test Equipments Pvt Ltd., Chennai; (ii) Dakshina Chitra, Chennai; and (iii) IITM Incubation Cell, Chennai

The programme ended with the formal Valedictory Address and Certificate Distribution on 22<sup>nd</sup>July, 2017 by Prof. Dr. Anil D. Sahasrabudhe, Chairman, AICTE.

#### 4.2.5 IN-COUNTRY PROGRAMME

National Institute for Technical Training and Research (NITTTR), Chennai conducted an In-country programme on "Quality Assurance of TVET Institutions through Accreditation" in collaboration with the Colombo Plan Staff College (CPSC), Manila Philippines from March 5-9, 2018 at our institute.

The major objective of the programme is to contribute to the raising of awareness and provision of skills and values which are necessary to put "Accreditation System for TVET: Excellence into Practice". A total of 25 administrators of technical and vocational education and training (TVET) from CPSC member countries attended the programme. The programme enabled the participants to learn and share about the APACC accreditation process in anticipation of more institutions in the country earning their respective APACC accreditation status in future.



Photo: In-Country CPSC Training Programme Delegates and Dignitaries

The programme was jointly supervised by Dr. RamhariLamichhane, CPSC Director General and Prof. Dr. Sudhindra Nath Panda, Director of NITTTR Chennai. Programme was coordinated by Prof. Dr. G. Kulanthaivel, Faculty Consultant of CPSC and Chairman of the ICT Division and local coordination was done by Dr. P. Sivasankar, Assistant Professor of Dept. of Electrical, Electronics and Communication Engineering of NITTTR, Chennai.

Themes discussed during the program include the following: (i) Organizational excellence; (ii) Concepts and philosophies in APACC accreditation; (iii) National accreditation and certification systems in India; and (iv) Accreditation Board for Engineering and Technology (ABET).

#### 4.3 MEMORANDUM OF UNDERSTANDING

The NITTTR Chennai enters into Memorandum of Understanding (MoU) with various educational institutions and other organizations for collaborative research, consultancy, continuing education and innovative applications of teaching-learning process (training &capacity development), towards developing knowledge society.


A strategic partnership can improve synergies for both beneficiaries and contributes to an overall increase in institutional capacity. Through MoU, there is a possibility to excel in training needs and in turn innovate and share best practices. Through partnerships with governments, academies and industries it makes it possible for NITTTR Chennai to consolidate and extend its capacity to provide a global platform for knowledge transfer. The NITTTR, Chennai signed MoU with the following institutes (Table 8) during the year 2017-2018:


S.No	Institution / Agencies	Date of Signing
1	SANDIP University, Nashik, Maharashtra	24.08.2017
2	PSR Engineering College, Sivakasi, Tamil Nadu	10.11.2017
3	Anna University, Chennai	20.11.2017

#### Table 8: List of MoUSigned Institutes, 2017-2018

#### 4.4 SEMINAR/SYMPOSIUM/CONFERENCE/WORKSHOPS CONDUCTED

A total of thirteen seminar/symposium/conference/workshops were conducted during this year. A total of 1350participants from Engineering colleges, Polytechnic colleges, Industries and professionals attended and presented papers. The details are given in the table 9.





#### Photo : Seminar/Symposium/Workshop, 2017 - 2018



UKIERI – AICTE workshop on "Further Education Leadership Development Programme" (28.06.2017 to 30.06.2017)



National Workshop on "KOHA: An Open Source Integrated Library Management Software" (14.08.2017 to 18.08.2017)



International Seminar on "MOOC Pedagogy and Media Competencies for E-Learning" (28.08.2017)

International seminar on "Rural Technologies and Management for Sustainable Development" (30.08.2017)



International Seminar on "E-Society for Nation Building and Empowerment" (06.09.2017)

National Workshop on "Arm Cortex M4 programming" (05.10.2017 to 07.10.2017

#### Photo : Seminar/Symposium/Workshop, 2017 - 2018



International Seminar on "Trends in Urban Planning, Sustainable Development and Environment Management" (15.11.2017)

International Symposium on "Innovation and Development in Engineering Education" (16.11.2017)





International Seminar on "Recent Trends in Education and Information Science" (06.01.2018)

National Workshop on "Raspberry PI Based Industrial Application with IOT Technology" (04.01.2018 to 06.01.2018)



National Seminar on "Managing Water for Sustainable Agriculture" (28.02.2018)

International Seminar on "Accreditation and Gender Sensitivity in TVET Systems" (08.03.2018)

#### 5.0 CELEBRATION OF NATIONAL DAYS:

The institute has celebrated the following National days (Table 10).

SI. No.	Description	Date / Duration	Events	Coordinator	Chief Guest
1.	International Yoga Day	21.06.2017	Mass Demonstration of Yoga, Essay Writing and Elocution Competitions	Dr. T. Gnana Sambanthan	Prof. S. Krishnamurthi, World Community Service Centre, Mylai Sky Trust, Chennai. Shri. S. Thirumalai, Deputy Director (Rtd.), Hindi Teaching Scheme, Ministry of Home Affairs, Chennai.
2.	Independence Day Celebrations	09.08.2017 to 15.08.2017	Book and Photo Exhibitions, Pledge, Documentary Film, National Integration Song, Rangoli (Art work), Patriotic Song and Speech Competitions and Flag Hoisting	Dr. T. Gnana Sambanthan	Prof. Dr. Sudhindra Nath Panda, Director, NITTTR Chennai.
3.	Swachhta Pakhwada	01.09.2017 to 15.09.2017	Essay Writing, Painting, and Elocution Competitions, took up a "Cleaning Programme" at Kolathur Village, Chennai	Dr. T. Gnana Sambanthan	Prof. Dr. Sudhindra Nath Panda, Director, NITTTR Chennai.
4.	Rashtriya Ekta Diwas	27.10.2017 to 31.10.2017	Elocution, Essay and Most Creative Slogan Competitions, Pledge and Unity Run	Dr. S. Renukadevi	Prof. Dr. Sudhindra Nath Panda, Director, NITTTR Chennai.
5.	National Entrepreneurship Day	09.11.2017	Elocution and Essay Writing Competitions	Dr. R. Santhakumar	Shri. M. Shahjahan, Joint Director, Ministry of Skill Development and Entrepreneurship, Regional Direct- orate of Apprenticeship Training, Guindy, Chennai
6.	National Education Day	14.11.2017 to 16.11.2017	Elocution, Essay Writing, Slogan Competition, Rally and Symposium	Dr. S. Renukadevi	Shri. Saravanan Sundaramoorthy, Founder & CEO, Edsix Brain Lab Private Limited, Chennai
7.	Constitution Day Celebrations	28.11.2017	Special Lecture	Dr. S. Renukadevi	Dr. M. Gandhi, Dean, VIT School of Law, VIT University, Chennai

### Table 10 : Celebration of National Days

#### Photo : Celebration of National Days, 2017 - 2018



International Day of Yoga (21.06.2017)



Demonstration of Yoga (21.06.2017)



Independence Day Celebrations (09.08.2017 to 15.08.2017)



Dr. Sudhindra Nath Panda, Director, NITTTR, Chennai opened the book and photo exhibitions.



Independence Day Celebrations (09.08.2017 to 15.08.2017)

Independence Day Celebrations (09.08.2017 to 15.08.2017)

# Photo : Celebration of National Days, 2017 - 2018



Swachhta Pakhwada Celebrations (01.09.2017 to 15.09.2017)



Rashtriya Ekta Diwas Celebrations (National Unity Day - 27.10.2017 to 31.10.2017)



National Entrepreneurship Day Celebrations (09.11.2017)



National Education Day Celebrations (14.11.2017 to 16.11.2017)

# 6.0 CURRICULUM DEVELOPMENT

Centre for Curriculum Development Co-ordination &Planning of the institute was set up in 1970 for revising curricula of existing programmes and developing curricula for new programmes of polytechnics to meet the ever-changing technical human resource needs of the expanding Indian economy. The institute has evolved a curriculum development model which includes job and task analysis for developing technician profiles, identifying technician competency, formulating learning outcomes reflecting the knowledge, skills and attitudes, clustering and sequencing contents, and designing suitable evaluation schemes. The relevance and appropriateness of the curricula are ensured by the involvement of polytechnic teachers, industrial representatives and faculty from institutions of higher learning and the officials of the Directorates of Technical Education at all stages of curriculum development. During 2017-2018, Curricula for 22 programmes consisting of 355 courses were revised for the polytechnics of Telangana state.

# 7.0 INSTRUCTIONAL MATERIALS DEVELOPMENT

During 2017-2018, the institute has updated the 35 course materials in various engineering subjects, and pedagogy for use by teachers of technical institutions.

# 8.0 INSTRUCTIONAL MEDIA DEVELOPMENT

#### Video programmes

The institute has developed, over the years excellent facilities for the production of educational video programmes in the technical education and teacher training. During the year, 29 number of video lectures were produced for teachers and students of technical education institutions.

# 9.0 RESEARCH AND CONSULTANCY PROJECTS

The following two research (Table 11) and six consultancy projects (Table 12) sponsored by various funding agencies were undertaken by the faculty members of the Institute.

S. No.	Title of the Project	Sponsoring agency	Duration	Name of PI/ Members	Status	Sanctioned amount (Rs. in lakhs)
i.	Teacher Education under SWAYAM	MHRD, New Delhi	From Oct. 2016	Prof. Dr. S.N. Panda Dr. P. Malliga Dr. G. Janardhanan Dr. V. Shanmuganeethi	Ongoing	495 .00
ii.	Demonstrating environmentally sound technologies for management of open dumpsites of MSW and transition towards controlled land filling practices.	Tamil Nadu Pollution Control Board, Chennai.	From 2013 to till date	Dr. G. Janardhanan Dr. K. S. A. Dinesh Kumar	Ongoing	7.17
TOTAL					502.17	

# Table 11: Particulars of Research Projects

# Table 12: Particulars of Consultancy Projects

S. No.	Title of the Project	Sponsoring agency	Duration	Name of PI/ Members	Status	Sanctioned amount (Rs. in lakhs)
i.	Tamil Nadu Road Sector Project Training Program	Tamil Nadu Road Sector Project Highways, Chennai	From 12.03.2012 to Till date	Dr. G. Janardhanan Er. K. S. A. Dinesh Kumar	Ongoing	23.72
ii.	Computation of Volume of Earth at Manali new town	TNSCB Chennai	16.06.2017 to 16.12.2017	Prof. Dr. S. N. Panda Dr. G. Janardhanan Dr. K. S. A. Dinesh kumar	Completed	1.6445
iii.	Computation of Volume of Earth at Annai Anjugam Nagar, Perungalathur	TNSCB Chennai	09.03.2018 to Till date	Prof. Dr. S. N. Panda Dr. G. Janardhanan Dr. K. S. A. Dineshkumar	Ongoing	1.18
iv.	Water Quality Testing for Palar River Basin	PWD Chennai	From Feb 2018 to Till date	Prof. Dr. S. N. Panda Dr. G. Janardhanan, Dr. K. S. A .Dinesh Kumar	Ongoing	0.61655
v.	Unnat Bharat Abhiyan (UBA)	MHRD	From Jan 2018 to Till date	Prof. Dr. S. N. Panda Dr. K. S. Gridharan	Ongoing	3.50
vi.	Computation of Volume of Earth Perumbakkam	TNSCB Chennai	From Jan 2018 to Till date	Prof. Dr. S. N. Panda Dr. G. Janardhanan Dr. K. S. A. Dineshkumar	Ongoing	0.295
					TOTAL	30.95605

# 10.0 LABORATORY UPGRADATION

The following are the state-of-art laboratory equipment procured during 2017-2018 for various laboratories of the institute and modernization programme (Table 13).

S. No	Name of the Department	Equipment	Amount (Rs)
1.	Department of Mechanical	FDM Based 3D Printing Machine	5,14,500
	Engineering	SLA Based 3D Printing Machine	5,27,100
		EDM Drilling Machine	9,51,951
		Solar Thermal Training system	2,94,000
		Solar PV Training system	1,31,250
		Solar PV Module Analyzer	1,26,000
		Solar Water Pump	1,36,500
2.	Department of Electrical,	PCB Prototype Machine	3,30,750
	Electronics and	IoT and Raspberry pi 3 Training kits	11,35,848
	Communication Engineering	Cortex M4 Controller	81,270
		Compact RIO Controller for Interfacing Special Machines	7,32,900
		Wireless Sensor Based Class Room Automation using Zigbee and Wi-Fi	2,52,000
		dsPIC 30F4011 ST CORTEX-M4 based PWM Controller	57,750
		Software Defined Radio Hardware Bundle	4,87,148
3.	Department of Civil Engineering	Automatic Compression Testing Machine 2000KVA	6,82,017
	0	Universal Testing Machine 1000KVA	12,07,500
4.	Department of Engineering Education	"EXPRESS PRO" Digital Language Software	84,000
5.	Centre for Educational Media	SONY 4K video cameras FS7 M2 XD camcorder kit	18,73,407
	and Technology	Black Magic 2ME Production Switcher	1,78,391
		Color Correction Monitors	4,98,304
		AJA Ki Pro Recorders	9,00,694
		Teleprompter	2,00,375
		Senheiser Lavaliere Microphones	1,49,553
		Workstations	5,48,816
		Tripods and Other Camera Supporting Systems	3,00,000
		Green Matt Studio Setup	2,50,000
		Total	1,26,32,024

# Table 13: List of Equipment/Software in the Department Laboratory

# 11.0 SWAYAM PROJECT

SWAYAM is a programme initiated by the Government of India and designed to achieve the three cardinal principles of Education Policy viz., access, equity and quality. The objective of this effort is to take the best teaching-learning resources to all, including the most disadvantaged. SWAYAM seeks to bridge the digital divide for students who have hitherto remained untouched by the digital revolution and have not been able to join the mainstream of the knowledge economy. The NITTTR Chennai was designated as a National Coordinating Institute for Teacher Training programme and developing 42 SWAYAM courses (Table 14) along with other three NITTTRs (Chandigarh, Bhopal & Kolkata).

# Table No. 14: List of SWAYAM courses (TEACHERS TRAINING) offered by NITTTR's National Coordinator: Prof. Dr. Sudhindra Nath Panda, Director, NITTTR CHENNAI

SL. No	Name of the Courses	Coordinators Name	Course Offered by NITTTR
1	Quality Assurance in Engineering Education	Dr.E.S.M.Suresh	Chennai
2	Student Assessment and Evaluation	Dr.V.Shanmuganeethi	Chennai
3	Laboratory and Workshop Management	Dr.Dipankar Bose	Kolkata
4	Learning Management System	Dr.RanjanDasgupta	Kolkata
5	Accreditation for Diploma Engineering Programme	Dr.B.L.Gupta	Bhopal
6	Fundamental of Curriculum in Engineering Education	Dr. Joshua Earnest	Bhopal
7	Graphics and Animation Development	Er. Shano Solanki	Chandigarh
8	Accreditation of Undergraduate Engineering Programmes	Dr.R.K.Dixit	Bhopal
9	Student Psychology	Dr. Renukadevi	Chennai
10	Transforming Instruction through Blended Classroom	Dr.G.Janardhanan	Chennai
11	Strategic Planning for Technical Institutions	Dr.S.Dhanapal	Chennai
12	E-content Development	Dr.P.Malliga	Chennai
13	Guidance and Counselling	Dr.R.Rajendran	Chennai
14	Curriculum Implementation and Evaluation	Dr.A.B.Gupta	Chandigarh
15	Redefining Laboratory Instruction using Virtual Laboratory	Dr.G.Janardhanan	Chennai
16	Development of Self Learning Material	Dr. Sunil Dutt	Chandigarh
17	Classroom Communication	Er. Amandeep Kaur	Chandigarh
18	Accreditation for PG Engineering Programmes	Dr.D.S.Karaulia	Bhopal
19	Learning and Instruction	Dr. Kiran Saksena	Bhopal
20	LMS through MOODLE	Dr.V.Shanmuganeethi	Chennai
21	Academic and Research Report Writing	Dr. Samir Roy	Kolkata
22	Capstone Project	Dr.Prasanta Sarkar	Kolkata
23	Research in Technical Education	Dr.P.K.Tulsi	Chandigarh
24	Basic Instructional Methods	Dr. (Mrs.)Susan.S.Mathew	Bhopal
25	ICT in Teaching and Learning	Dr.K.James Mathai	Bhopal
26	Quality Management- Tools and Techniques	Dr.R.B.Shivagunde	Bhopal
27	Problem Based Learning	Dr.IndrajitSaha	Kolkata
28	Technical Education System	Dr.Sekhar Chakraborty	Kolkata
29	Managing Learning Resources	Dr.Uday Chand Kumar	Kolkata

SL. No	Name of the Courses	Coordinators Name	Course Offered by NITTTR
30	Laboratory and Workshop based Instruction and Learning	Dr.Soumitra Kumar Mandal	Kolkata
31	OER for Empowering Teachers	Dr.P.Malliga	Chennai
32	Instructional Planning	Dr. P.K Tulsi	Chandigarh
33	Industry-Institute–Community Partnership	Dr.R.G.Choucksey	Bhopal
34	Performance Appraisal and Management	Dr. Parag Dubey	Bhopal
35	Instructional Media	Dr.S.S.Kedar	Bhopal
36	Academic Audit	Dr. Rakesh K Wats	Chandigarh
37	Outcome Based Assessment	Dr. K.S.A. Dinesh Kumar	Chennai
38	Educational Video Production	Sh. AshutoshKapila	Chandigarh
39	Advanced Instructional Methods	Dr.A.A.Khajanchee	Bhopal
40	Technical Education for Sustainable Development	Dr.S.K.Gupta	Bhopal
41	Academic Leadership	Dr. J.S Saini	Chandigarh
42	Group Dynamics	Dr.S.P.Bedi	Chandigarh

# 12.0 SCHEME OF COMMUNITY DEVELOPMENT THROUGH POLYTECHNICS

As a Direct Central Assistance Scheme, the scheme of Community Development through Polytechnics (CDTP) sponsored by MHRD, Govt. of India, New Delhi is being implemented in 190 polytechnics in the Southern Region as on date.

The number of polytechnics in each State implementing the Scheme of CDTP is presented in the following:

Andhra Pradesh	Telangana	Karnataka	Kerala	Tamil Nadu	Puducherry	Total
29	18	55	31	56	1	190

The Scheme aims to uplift the rural youth, the school dropouts, the poor, the downtrodden etc.,

# Activities:

The major areas of activities under the scheme by the polytechnics are (i) Need Assessment Survey; (ii) Skill Development Training Programmes; (iii) Dissemination and Application of Appropriate Technologies; (iv) Technical and Support Services; and (v) Awareness Programmes.

# **Role of NITTTR**

To enable the project personnel associated with the implementation of CDTP scheme in their respective polytechnics, the Centre for Rural and Entrepreneurship Development (CR&ED) of the institute serves as a resource centre. It conducts orientation training programmes, State-wise workshops, annual review of the scheme and other subject related short-courses regularly. Besides, the (CR&ED) assists the MHRD in preparation of various Progress Reports and the expenditure related matters.

During the Year 2017-2018, the operational plan proposals for the scheme of CDTP submitted by the polytechnics in the southern region were scrutinized and were approved. The Physical Achievement Reports (PAR) for the year 2016-17submitted by the polytechnics were compiled and forwarded to the Ministry.

# 13.0 INTEGRATING PERSONS WITH DISABILITIES INTO THE MAIN STREAM OF TECHNICAL AND VOCATIONAL EDUCATION

In accordance with the Persons with Disabilities Act – 1995 and the National Policy of Education (1986), the Ministry of Human Resource Development, Govt. of India has launched a Centrally Sponsored Scheme for upgrading selected polytechnics in the country to integrate Persons with Disabilities (PWDs) into the main stream of technical and vocational education (Table 15).

# **Objectives of the Scheme**

- Promote education and training of PWDs in the main stream of technical and vocational education and skill development programmes through formal and non-formal Programme.
- Identify PWDs in the suitable geographic catchments of the polytechnics.
- Identify suitable education and training programmes for PWDs with special emphasis on formal skill development programmes for illiterate youth with disabilities, for promoting wage or self employment as far as possible at their place or residence.
- Design need and competence based curricula for PWDs
- Preparing/ procuring/ developing suitable resources, including physical, human and informational for effective implementation of the programme.
- Develop norms and standards for different phases of the scheme, wherever needed.
- Network and collaborate with resource institutions and other organizations and take their assistance for manpower training, guidance and effective implementation of the scheme.
- Sensitize administrators, planners, faculty, staff and students and community at large about the problems and capabilities of the students with disabilities and to create suitable environment in the polytechnics.
- Develop innovative educational technologies and approaches for education, training and rehabilitation of youth with disabilities.
- Strengthen the existing placement cells of polytechnics to help for providing guidance and counseling and placement of youth with disabilities for wage and self employment opportunities.
- Evolve suitable methods and practices for monitoring the scheme.

Table 15: List of Polytechnics in the southern region implementing the PWD Scheme

State	Name of Polytechnic		
	Dr. Dharmambal Govt. Polytechnic College for Women, Chennai		
Tamil Nadu	Government Polytechnic College for Women, Coimbatore		
	Arasan Ganesan Polytechnic College, Sivakasi		
Puducherry Women's Polytechnic , Lawspet			
Kerala	Government Polytechnic, Kottayam		
Rorald	Sree Rama Government Polytechnic, Thriprayar		
	Smt. L.V. Government Polytechnic, Hassan		
Karnataka	Government Polytechnic for Women, Mangalore		
	Government Polytechnic, Belgaum		

# Achievements:

The particulars of Persons with Disabilities admitted (in 1st year – on roll)/trained during the year 2017-2018 are given below

PWD STUDENTS				
FORMAL DIPLOMA PROGRAMMES (Admitted) NON-FORMAL COURSES (Trained)				
71	245			

The Non-Formal courses were conducted in the following areas:

Art and Handicraft	Data Entry Operator
Artificial Jewellery Making	Desk Top Publishing
Basic Computer Skills	Knitting & Door Mats Making
Book Binding	Paper Envelop & Bag Making
Candle Making	Phenyl Making
Carpentry	Tailoring and Embroidery
Costume Designing & Dress Making	Type Writing

The implementation of the scheme was monitored through constant interaction with the officials of the concerned project polytechnics. The centre also conducted the "Annual Review of PWD Scheme for the Principals/ Project Champions of the Polytechnics" during 2017-2018

State	Venue	Date
Karnataka	NITTTR Extension Centre, Bengaluru	7 <sup>th</sup> July 2017
Tamil Nadu & Puducherry	NITTTR, Chennai.	4 <sup>th</sup> August 2017
Kerala	NITTTR Extension Centre, Kalamassery	3 <sup>rd</sup> November 2017

14.0 IMPLEMENTATION OF THE USE OF HINDI LANGUAGE

To promote the use of Hindi in the Institute as envisaged by the Official Language Implementation Committee, a number of activities are being implemented. During the year, the following activities were conducted by the Hindi Cell of the Institute (Table 16)

SI.	Workshop Title	Date	Venue	No. of	Resource Person/
No.	workshop The	Dale	venue	Participants	Chief Guest
1.	Situational Hindi & Official Rules and Policy & Simple Hindi Sentence Conversational Hindi	22.06.2017	NITTTR Chennai	32	1. Smt. A. Madhubala 2. Smt. S. Meenakshi
2.	Hindi in Official Context – usage in different situations & Functional Hindi – Simple Sentences – Writing and Conversational	01.09.2017	NITTTR Chennai	28	1. Smt. M. GeetaMalini 2. Smt. S. Saranya
3.	Hindi Pakhwada& Hindi Day	01.09.2017 to 06.09.17 & 12.09.17	NITTTR, Chennai	84	Dr. Pradeep K. Sarma Registrar Dakshina Bharat Hindi Prachar Sabha
4.	Policy of Official Language & Simple Hindi Sentence – Conversational Hindi	07.12.2017	NITTTR Chennai	33	1. Smt. V. Rajeshwari 2. Smt. B. Kavitha
5.	Official Hindi Sentence Structure & Official Language Past, Present and Future	08.02.2018	NITTTR Chennai	31	1. Smt. Y. Uma 2. Shri. S. Thirumalai

# Table 16: Details of Hindi Workshops/Hindi Day

#### **Rajbhasha Shield:**

The Official Language Implementation Committee of MHRD (O.L.), Department of Higher Education, New Delhi – selects the Office for Official Language Shield for Best Implementation every year. Accordingly, NITTTR, Chennai has been chosen consecutively for the (Third time) "Rajbhasha Shield" for the Year 2015-16 for its "Excellent Performance" in the implementation of Official Language.



Photo: Rajbhasha Shield Award Ceremony

Accordingly, the Director, NITTTR, Chennai and Shri. J. Ramesh Kumar representing NITTTR, Chennai received the "Rajbhasha Shield" from the Hon'ble State Cabinet Minister for MHRD, Shri. Mahindra Nath - Pandey, along with the Secretary of Higher Education and School Literacy at the Vigyan Bhawan on 22<sup>nd</sup>May, 2017 at New Delhi under the auspicious of MHRD (O.L.). New Delhi.


# 15.0 FACULTY NEWS

# a) Faculty Development through Seminar Series:

In order to foster and enhance an academic environment and widen the knowledge and information base of the faculty members and trainees, our Director has started a Friday Lecture Series on 21<sup>st</sup>October 2016. Thus, faculty members of our institute delivered lectures on the topics of common interest which are meant for an interdisciplinary academic audience(Table 17). Besides the faculty members, other eminent experts from outside also delivered lectures. This seminar series was coordinated by Dr. G. Janardhanan, Associate Professor, NITTTR, Chennai.

S. No	Date	Торіс	Speaker
1	07-04-2017	Video Production and Script Writing	Dr. P. Malliga
2	21-04-2017	Understanding Global Positioning System	Dr. K. S. A. Dinesh Kumar
3	28-04-2017	Cognitive Psychology	Dr. P.Arun Kumar
4	12-05-2017	Inductive Teaching & Learning Method – Overview	Dr. G. Janardhanan
5	19-05-2017	Infusion of ICT in Bangladesh Education - Path ahead	Shri. Joydip Dey
6	25-05-2017	Education and Skills for Inclusive and Sustainable Development	Dr. Ramani Parasuraman
7	02-06-2017	Creating Vibrant Industry Institute Interaction	Shri. B.Anbuthambi
8	09-06-2017	Outcome Based Education: Curriculum	Dr. Joshua Earnest

# Table 17: Particulars of Topics in the Seminar Series



# c) Book / Chapters published:

1. Janardhanan, G. and Isaac, K.P. (2017). "Chapter 14: Designing of question papers and solution keys" in the book "Higher Education Faculty Career Orientation and Advancement" Published by CERG. ISBN: 978-81-933475-9-1. Pg:111-130.

# d) Papers Presented in Conferences/Workshops:

- 1. Panda, S. N. and Gnana Sambanthan, T. (2017). "*Imparting Technical Teacher Training Through Infused Knowledge and Skill Structures of Outcome Based Education*". International conference on 'Skills for the Future World of Work and Global Competitiveness' at Dhaka, Bangladesh from 27 to 29, July 2017.
- Janardhanan Gangathulasi, "Flipped classroom instruction using virtual simulation laboratory," 2017 IEEE Frontiers in Education Conference (FIE), Indianapolis, IN, USA, 2017, pp. 1-5. doi:10.1109/FIE.2017.8190475.
- Soro Yaya, Janardhanan, G. and OuattaraN'Golo. (2017). "State of major tuna stock (Thunnusalbacares, Katsuwonuspelamis and Thunnusobesus) in an Atlantic East-center zone (Ivory Coast)". International Conference on "Innovations in Science, Technology and Management towards Sustainability" at P.S.R Engineering College, Sivakasi, Tamil Nadu, India, 10th Nov, 2017.
- 4. Samia Alsmane Babeker Farah, Janardhanan, G. and Moawya Abdalla. (2017). "Impact of Rangeland Improvements Practices on Sustainable Rangeland Management in Semi-Arid area Umharootarea-Sudan". International Conference on "Innovations in Science, Technology and Management towards Sustainability" at P.S.R Engineering College, Sivakasi Tamil Nadu, India 10<sup>th</sup> Nov, 2017
- Gnana Sambanthan, T. and Kamatchi, K. S. (2018). "Developing Competencies by Outcome Based Instructions". National Workshop on Curriculum Design and Development for Quality in Higher Education, NAAC Sponsored Workshop at Queen Mary's College (Autonomous), Chennai, from 6<sup>th</sup> to 7<sup>th</sup> January 2018.
- Gnana Sambanthan, T. and Kamatchi, K.S. (2018). "Models for Digital Transformation in Higher Education". International Conference on "Accreditation and Gender Sensitivity in TVET System" at NITTTR, Chennai, 8<sup>th</sup> March, 2018.
- Suresh, E.S.M. (2017). "The Quality of Education and its Challenges in Developing Countries". American Society of Engineering Education at Columbus, Ohio, USA from 25<sup>th</sup> – 28<sup>th</sup> June 2017.
- Sivasankar. P, John Deva Prasanna. D. S, John Aravindhar. D. and Amalanathan George. (2018). "Dual Connected Dominating Sets for load balancing in MANETS". International Conference on "Engineering and Advancement in Technology" at Sri Krishna College of Technology, Kovaipudur, Coimbatore from 22<sup>nd</sup> to 23<sup>rd</sup> March 2018.
- Balasubramanian, K. R. and Senthil Kumar, M. (2017). "Effect of inclination on thermal performance of phase change material based heat sink for photovoltaic cooling". SOLARIS Conference 2017 held at Brunel University, UK on 27th July 2017.

#### e) Papers published in Proceedings:

- Yunus Said. A. S. and Malliga, P. (2017). "The Integration of Web 2.0 in Teaching-Learning in Tanzania Higher Education Institutions: The Case of the State University of Zanzibar (SUZA)". Proceedings of E-Society for Nation Building and Empowerment, ISBN 978-93-84734-558,8.
- Shafiullah Roghmal. and Malliga, P. (2017). "The advantages of eLearning on students' performance in contrast with the traditional type of learning". Proceedings of E-Society for Nation Building and Empowerment, ISBN 978-93-84734-558, 7.
- 3. TashiLhamo and Malliga, P. (2017). "iSherig Education ICT Master Plan for Nation Building". *Proceedings of E-Society for Nation Building and Empowerment, ISBN 978-93-84734-558,10.*

# f) Papers published in Journals:

- 1. Rathy, G. A. and AravindBalaji (2017). Design of LabVIEW Based SCADA System for Pneumatics Applications. *International Journal of Scientific Research in Science and Technology*, *3*(8), 148-154.
- 2. Ramesh Kumar, J. and Rajendran, R. (2017). Effect of Personal Variables on Work Life Balance among IT Employees in Chennai. *International Journal of Research in Commerce, IT & Management,* 7(11), 19-20.
- 3. Rathy, G. A. and Aravind Balaji (2018). Arduino Based 6DoF Robot using LabVIEW. *Journal of Advance Research, Ideas and Innovations in Technology, 4*(1), 354-358.
- 4. Rathy, G. A. and Aravind Balaji (2018). DC Variable Electronic load for SMPS Testing. *International Research Journal of Engineering and Technology, 5*(1), 1070-1074.
- 5. Ramesh Kumar, J. and Rajendran, R. (2018). Impact of Education and Work Environment on Quality of Work Life in IT Sector. *MIM International Journal of Management Research*,4(1), 43-49.
- 6. Rajendran, R. and Kathiravan, I. (2018). Impact of Carrier Development on Quality of Work Life in IT Sector. *International Journal of Research in Commerce, Economics and Management,* 7(7), 69-72.

The faculty of the Institute served as resource persons for Development of Curricula by the Autonomous Polytechnics and Engineering Colleges in the Southern states in addition to their professional assistance to AICTE, ISTE, MHRD, DOTEs, Deemed Universities and Autonomous Engineering Colleges and Polytechnics either as members of Expert Committees or as Resource persons for workshops.

# 16.0 ACKNOWLEDGEMENTS

The institute would like to place on record its deep sense of appreciation and gratitude to:

- I. The Government of India, Ministry of Human Resource Development (Department of Higher Education) for its continued support to all its programmes and activities;
- II. The Ministry of External Affairs for supporting Overseas Training Courses (OTC);
- III. The Board of Governors and its sub-committees for their contribution to the Governance of the Institute;
- IV. The State Governments of Andhra Pradesh, Telangana, Karnataka, Kerala and Tamil Nadu and Union Territory of Puducherry for their continued cooperation by deputing teachers for various programmes and activities of the institute;

- V. Industries and their managements for their cooperation and assistance in conducting various programmes effectively;
- VI. The faculty and staff of the institute for their hard work and dedication in making the reporting year an eventful one;
- VII. The Press, All India Radio, Doordarshan for publicity and support for the institute's programmes and activities.

# 17.0 BOARD AND SUB-COMMITTEES

The composition of the Board of Governors, Finance Committee, Academic Council and other various committees of the Board are given below

# A. NITTTR CHENNAI SOCIETY AND BOARD OF GOVERNORS (As on 31.03.2018)

Chairman	<b>Prof. Dr. Allam Appa Rao</b> Chairman – BoG of NITTTR, Chennai.
Member-Secretary	<b>Prof. Dr. Sudhindra Nath Panda</b> Director, NITTTR, Taramani, Chennai.
Members	
Nominee of the Department of Education and Finance, Government of India	Joint Secretary (DL&BP) Department of Higher Education Ministry of Human Resource Development Government of India Shastri Bhavan, New Delhi - 110 001.
	Joint Secretary and Financial Adviser (HRD) Integrated Finance Division Ministry of Human Resource Development Department of Higher Education Government of India Shastri Bhavan, New Delhi - 110 001.
Representative of the AICTE	Prof. Alok Prakash Mittal Member-Secretary All India Council for Technical Education 7 <sup>th</sup> Floor, Chanderlok Building Janpath, New Delhi - 110 001.
NITTTR Faculty Representative	<b>Prof. Dr. S Dhanapal</b> (From 01.04.2017 to 28.02.2018) Professor & Head, Centre for Curriculum Development, NITTTR, Chennai – 600 113.
	<b>Dr. T. Gnana Sambanthan</b> (From 01.03.2018) Professor & Head, Department of Computer Science & Engineering, NITTTR, Chennai - 600 113.

Five Directors of Technical Education

# Two Industrialists/Technical Professionals

# **B. FINANCE COMMITTEE**

Chairman

Members

#### The Director

Directorate of Technical Education Vikas Nagar, Kanpur - 208 028. Uttar Pradesh.

# The Director

Directorate of Technical Education HOD Building Block-3 3'd and 4th Floor, Indrarati Bhawan Naya Raipur, Chhattisgarh - 492 002.

# The Director

Directorate of Technical Education Tantrika Shikshana Bhavan Place Road, Bangalore - 560 001, Karnataka.

# The Commissioner of Technical Education

2nd Floor, Vidya Bhavan Opp.to Latha Talkies, Nampally Hyderabad - 500 001, Telangana.

# **The Director of Higher and Technical Education** Pipmate Complex, Lawspet Road, Puducherry - 605 008.

# Prof. Dr. A. Elayaperumal Professor Engineering Design Division Dept. of Mechanical Engg., College of Engineering, Chennai - 600 025.

# **Prof. Dr. Allam Appa Rao** Chairman – BoG of NITTTR, Chennai

# Joint Secretary (DL&BP) Department of Higher Education Ministry of Human Resource Development Government of India, Shastri Bhavan, New Delhi - 110 001.

# Joint Secretary and Financial Adviser (HRD)

Integrated Finance Division Ministry of Human Resource Development Department of Higher Education Government of India Shastri Bhavan, New Delhi - 110 001.

# Member-Secretary

**Prof. Dr. Sudhindra Nath Panda** Director NITTTR, Taramani, Chennai -600 113.

# C. SUB-COMMITTEES OF THE BOARD AND OTHER COMMITTEES

#### 1. FACULTY SELECTION COMMITTEE [As per AICTE Norms]

#### Members

Chairman Board of Governors NITTTR, Chennai - 600 113.

Director NITTTR, Chennai - 600 113.

Head of the Department/Centre NITTTR, Chennai or Nominated by the Director in the rank of Professor

Three Subject Experts

An academician representing SC/ST/OBC/Minority/Women/Differently abled categories nominated by the Chairman of NITTTR, Chennai.

# 2. BUILDINGS COMMITTEE

#### Chairman

Dr. Selvi Rajan Chief Scientist & Head Wind Engineering Laboratory CSIR - Structural Engineering Research Centre Chennai - 600 113.

wempers	Μ		bers
---------	---	--	------

Superintending Engineer Central PWD Chennai - 600 006.

Superintending Engineer (Technical Education Division) Public Works Department Government of Tamil Nadu Sardar Patel Road Chennai-600 025.

#### **Member-Secretary**

Director NITTTR, Chennai - 600 113.

# 3. DEPARTMENTAL PROMOTION COMMITTEE

Chairman	Dr. C.R. Nagendra Rao Professor & Head, ECV NITTTR, Chennai - 600113.
Members	Dr. P Malliga Sr. System Analyst & Head i/c NITTTR, Chennai - 600113.
	Dr. K.S. Giridharan Assistant Professor in Education NITTTR, Chennai - 600 113.
External Member	Dr. A. Muthukrishnan Sr. Controller of Administration CLRI, Chennai - 600 020.
4. ACADEMIC COUNCIL	

ChairmanDirector<br/>NITTTR Chennai-600 113.MembersAll Professors / Heads of Departments/Centers<br/>Two Associate Professors<br/>Two Assistant Professors<br/>Two Eminent Persons from the Field of Technical Education &<br/>Industrialists

# 5. BOARD OF STUDIES FOR ALL ACADEMIC PROGRAMMES

1.	Director, NITTTR, Chennai	-	Chairman
2.	All Professors	-	Member
3.	All Overseas Training Course Coordinators	-	Member
4.	Special Invitees (Faculty members on need)	-	Member

#### 6. GRIEVANCE REDRESSAL COMMITTEE

Dr. T. Gnana sambanthan Professor & Head, Department of Computer Science and Engineering

Dr. P. Malliga, Sr. System Analyst & Head i/c Centre for Educational Media and Technology

Dr. G.A. Rathy Associate Professor and Head i/c Department of Electrical, Electronics and Communication Engineering

#### 7. CHIEF VIGILANCE OFFICER

Dr. E.S.M. Suresh Professor & Head Department of Civil Engineering

# 8. PUBLIC INFORMATION OFFICER

Dr. R. Ravichandran Sr. Librarian Resource Centre, NITTTR, Chennai.

# 9. COMMITTEE FOR PREVENTION OF SEXUAL HARASSMENT OF WOMEN AT WORK PLACE

Dr. S. Renukadevi Professor & Head Department of Engineering Education

Dr. S Dhanapal Professor & Head Centre for Curriculum Development

Sr. Administrative Officer NITTTR, Chennai

Smt. R. Vanajakumari Senior P.A. to Director - Chairperson

Chairman

Member

Member

Chairman

Member

- Member

# **10.PARTICULARS OF COMMITTEE MEETINGS**

		No.	Date	Venue			
Board of Governors		37 <sup>th</sup>	22.09.2017	MHRD - New Delhi			
Finance Committee		36 <sup>th</sup>	22.09.2017	MHRD - New Delhi			
11.LIST OF FACULTY							
DIRECTOR	Prof. Dr. S	udhindra	Nath Panda				
Centre for Research and Consultancy	Prof. Dr. So Director	udhindra	Nath Panda				
Centre for Curriculum Development	Dr. S.Dhana Professor &		to 28.02.2018)				
Development	Dr. T. Gnana Sambanthan Professor & Head i/c (from 01.03.2018)						
Centre for Environmental Management	<b>Dr. G. Jana</b> Associate P						
Centre for International Affairs	<b>Dr. T. Jagathrakshakan</b> Professor & Head (Demise on 23.07.2017)						
	<b>Dr. G. Jana</b> Associate P		& Head i/c (Fro	m 24.07.2017)			
Centre for Rural Development	Dr. R. Santl Professor &						
	Dr. K.S. Gir Assistant Pr						
Centre for Educational Media and Technology	Dr. P. Mallig Sr. System	•	Head i/c				
	Shri. A.P. F Assistant Pr		kiya Raj				
Department of Civil Engineering	Dr. E.S.M. S Professor &						
	Dr. K.S.A. D Assistant Pr		umar				

Department of Computer Science Dr. T. Gnana Sambanthan and Engineering

Professor& Head

Dr. V. Shanmuganeethi Assistant Professor

**Department of Electrical**, **Electronics and Communication** Engineering

Dr. G Kulanthaivel Professor (Deputation to CPSC, Manila, Phillipines From 10.07.2014 to 31.03.2018)

Dr. G.A. Rathy Associate Professor & Head i/c

Dr. P. Sivasankar Assistant Professor

**Department of Engineering** Education

Dr. S. Renukadevi Professor & Head

Dr. R. Rajendran

**Department of Educational** Management and Applied Psychology

**Department of Mechanical** Engineering

Associate Professor & Head i/c

Dr. T. Gnana Sambanthan Professor and Head i/c (From 01.03.2018)

Er. M. Senthilkumar Assistant Professor

Dr. S. Somasundaram Assistant Professor

Er. Umasanker Sahu

Associate Professor& Head i/c

Extension Centre, Bengaluru

Dr. P. Arunkumar Professor & Head (up to 31.05.2017)

Er. V. Sivakumar Associate Professor & Head i/c (From 01.06.2017)

**Extension Centre, Hyderabad** 

Extension Centre, Kalamassery

Er. Philip Kurian Associate Professor & Head i/c (up to 31.01.2018)

Dr. S. Somasundaram Assistant Professor & Head i/c (From 01.02.2018)

Extension Centre, Vijayawada

Dr. C.R. Nagendra Rao Professor & Head

52

**Resource Centre** 

HOSTEL

Warden

**Deputy Warden** 

**Assistant Warden** 

**Dr.R.Ravichandran** Sr. Librarian

Prof. Dr. Sudhindra Nath Panda Director

**Dr. P. Malliga** Sr. System Analyst & Head i/c Centre for Educational Media and Technology

**Dr. S. Somasundaram** Assistant Professor Dept. of Mechanical Engineering

**Dr. K.S. Giridharan** Assistant Professor (up to 02.08.2017) Centre for Rural Development

**Dr. P. Sivasankar** Assistant Professor (From 02.08.2017) Dept. of Electrical, Electronics and Communication Engineering

SI. No.	Title of the Course	Duration	Batch	No. of Participants 2017-2018	No. of participants trained since inception	No. of countries represented	Course Co-ordinator(s)
1.	IT, Web Designing, English Communication Skills and Pedagogy	03.05.2017 to 24.06.2017	Ш	39	116	1 (Bangladesh)	Dr. G. Janardhanan Dr. V. Shanmuganeethi
2.	TVET Institute Management for Bhutan	22.05.2017 to 02.06.2017	I	30	30	1 (Bhutan)	Dr. P. Arunkumar Er. V. Sivakumar
3.	Economic Workforce Planning for Bhutan	22.05.2017 to 02.06.2017	I	30	30	1 (Bhutan)	Dr. P. Arunkumar Er. V. Sivakumar
4.	Women Empowerment through Technical and Vocational Education	26.07.2017 to 19.09.2017	XI	10	114	7	Dr. S. Renukadevi
5.	Educational Media Production for E-Learning	26.07.2017 to 19.09.2017	Ш	19	60	13	Dr. P. Malliga
6.	Information and Communication Technology (ICT) for Rural Development and Management	26.07.2017 to 19.09.2017	I	7	7	6	Dr. R.Santhakumar Dr. K.S. Giridharan
7.	Spatial Information Technology for Urban Planning and Management	27.09.2017 to 21.11.2017	IV	13	50	9	Dr. E.S.M. Suresh Dr. K.S.A. Dinesh Kumar
8.	Sustainable Development and Environmental Management	27.09.2017 to 21.11.2017	VIII	17	144	12	Dr. G. Janardhanan
9.	Design of Educational Applications using Web Technologies	27.09.2017 to 21.11.2017	I	16	16	11	Dr. V. Shanmuganeethi
10.	Curriculum Design and Instructional Materials Development	29.11.2017 to 23.01.2018	XXXVI	18	641	12	Dr. S. Dhanapal
11.	Modern Library Practices	29.11.2017 to 23.01.2018	Х	25	226	16	Dr. R. Ravichandran
12.	Information and Communication Technology in Education and Training	01.02.2017 to 28.03.2018	V	28	91	19	Dr. V. Shanmuganeethi
			Total	252	1525		

# Table 2: Overseas Training Courses, 2017 – 2018

	rable 9. Seminar/Comerence/Symposium/Workshops, 2017 – 2016									
SI. No.	Title	National/ International	Seminar/Sympos ium/Conference/ Workshops	Duration	Venue	No. of Participants	Co-ordinator(s)	Inagurated by		
1.	Further Education Leadership Development Programme	National	Workshop	28.06.2017 to 30.06.2017	NITTTR Chennai	50	Dr. K. S. Giridharan	Dr.Usha Natesan, Advisor, AICTE, New Delhi.		
2.	KOHA: An Open Source Integrated Library Management Software	National	Workshop	14.08.2017 to 18.08.2017	NITTTR Chennai	14	Dr. R. Ravichandran	Prof. Dr. Sudhindra Nath Panda, Director, NITTTR, Chennai		
3.	MOOC Pedagogy and Media Competencies for E-Learning	International	Seminar	28.08.2017	Sri Sai Ram Engineering College,Chennai	240	Dr. P. Malliga	Prof. Dr. Sudhindra Nath Panda, Director, NITTTR, Chennai		
4.	Rural Technologies and Management for Sustainable Development	International	Seminar	30.08.2017	Gandhigram Rural Institute (GRI), Dindigul	100	Dr. K. S. Giridharan	Dr. S. Natarajan, Vice-Chancellor The Gandhigram Rural Institute (Deemed to be University) Gandhigram, Dindigul		
5.	E-Society for Nation Building and Empowerment	International	Seminar	06.09.2017.	Manonmaniam Sundaranar University, Tirunelveli	186	Dr. S. Renukadevi Prof. Dr. Rajamannar	Dr. K. Baskar, Vice –Chancellor, Manonmaniam Sundaranar University, Tirunelveli		
6.	Arm Cortex M4 programming	National	Workshop	05.10.2017 to 07.10.2018	NITTTR Chennai	12	Dr. G.A. Rathy Dr. P. Sivasankar	Prof. Rajasekaran, Professor / EIE Dept. Karunya University, Coimbatore.		
7.	Innovations in Science, Technology and Management towards Sustainability	International	Conference	10.11.2017	PSR Engineering college, Sivakasi, Tamilnadu	250	Dr. V. Shanmuganeethi	Prof. Dr. Sudhindra Nath Panda, Director, NITTTR, Chennai		
8.	Trends in Urban Planning, Sustainable Development and Environment Management	International	Seminar	15.11.2017	SRM (Deemed to be University), Kattangulathur	150	Dr. E.S.M. Suresh Dr. G. Janardhanan Dr. K.S.A. Dinesh Kumar	Prof. Dr. Sudhindra Nath Panda, Director, NITTTR, Chennai		

# Table 9: Seminar/Conference/Symposium/Workshops, 2017 – 2018

SI. No.	Title	National/ International	Seminar/Sympos ium/Conference/ Workshops	Duration	Venue	No. of Participants	Co-ordinator(s)	Inagurated by
								Dr. C.Muthamizhchelvan Director, Engineering and Technology, SRM Institute of Science and Technology.
9.	Innovation and Development in Engineering Education	International	Symposium	16.11. 2017	NITTTR Chennai	87	Dr. S. Renukadevi	Mr. Saravanan Sundaramoorthy, Founder & CEO, Edsix Brain Lab Private Limited Chennai
10.	Recent Trends in Education and Information Science	International	Seminar	06.01.2018	Karunya Institute of Technology and Sciences, Karunaya Nagar, Coimbatore	82	Dr. S. Dhanapal Dr. R. Ravichandran	Dr. Ridling Margaret Waller, Pro Vice Chancellor, Karunya Institute of Technology and Science (Deemed to be University Karunya Nagar, Coimbatore
11.	Raspberry PI Based Industrial Application with IOT Technology	National	Workshop	04.01.2018 to 06.01.2018	NITTTR Chennai	44	Dr. G.A. Rathy	Dr. S. Arumuga Perumal Asso. Professor & Head, Dept. of Computer Science and Research, South Travancore Hindu College, Nagercoil. Chairman, IETE- Thiruvananthapuram,
12.	Managing Water for Sustainable Agriculture	National	Seminar	28.02.2018.	NITTTR Chennai	35	Prof. Dr. Sudhindra Nath Panda Dr. G. Janardhanan Dr. K.S.A. Dinesh Kumar	Prof. Dr. Allam Appa Rad Chairman, BoG, NITTTR Chennai
13.	Accreditation and Gender Sensitivity in TVET Systems	International	Seminar	08.03.2018.	NITTTR Chennai	100	Dr. S. Renukadevi Dr. G. Kulanthaivel	Ms. Malini Saravanan, Deputy General Manage (HR), Express Publications, Chennai
					Total	1350		

# b) Training Programmes/Seminar/Conference and Workshop attended by Faculty Members:

# Table 18: Training Programmes / Seminar / Conference and Workshops attended

SI. No.	Title	Workshop / Seminar / FDP / Course /GIAN /Training Programme	National / International	Duration	Venue	Faculty who attended
1.	Certified Psychometric Test Professional	Workshop	Regional	29.04.17 to 30.04.17	Quality Inn Sabari, Chennai	Dr. S. Renukadevi
2.	Siemens Education Day	Seminar	National	04.08.17	Wextion, Chennai	Dr. G.A. Rathy
3.	Master class on waste water treatment and recycling	Training Programme	International	02.05.17 to 03.05.17	TUV SUB Asia Pacific Pvt. Ltd., Chennai	Dr. G.Janardhanan
4.	Practical Analysis of Environmental date with open source	GIAN course	International	05.02.18 to 09.02.18	NIT, Surathkal	Dr. G. Janardhanan Dr. K.S.A. DineshKumar
5.	Theory and Technology of Silicon Solar Cell	Training Programme	National	18.0917 to 20.09.17	IIT, Bombay	Er. M. Senthilkumar
6.	Unconventional Machining Processes	Faculty Development Programme	Regional	04.12.17 to 11.12.17	MIT, Chennai	Dr. S. Somasundaram
7.	Master class on waste water treatment and recycling	Training Programme	International	02.05.17 to 03.05.17	TUV SUB Asia Pacific Pvt. Ltd., Chennai	Dr. K.S.A. DineshKumar
8.	Knowledge Organization, Library and Information Management	Conference	International	23.10.17 To 25.10.17	IIT, Madras, Chennai	Dr. R. Ravichandran
9.	Open Source Software for Library Management	Workshop	International	12.06.17 to 17.06.17	IIT Kharagpur	Dr. R. Ravichandran

# PART - II

# **REPORT ON ACCOUNTS**

1	AUDIT CERTIFICATE AND AUDIT REPORT	55
2	ANNUAL ACCOUNTS	56
	BALANCE SHEET AS AT 31.03.2018	57
	INCOME AND EXPENDITURE ACCOUNT FOR THE YEAR ENDED 31.03.2018	58
	SCHEDULE -1 CORPUS/CAPITAL FUND	59
	SCHEDULE -2 DESIGNATED/ EARMARKED / ENDOWMENT FUNDS	60
	SCHEDULE -2 A ENDOWMENT FUNDS	61
	SCHEDULE -3 CURRENT LIABILITIES & PROVISIONS	62
	SCHEDULE -3 (a) SPONSORED PROJECTS	64
	SCHEDULE -3 (b) SPONSORED FELLOWSHIPS AND SCHOLARSHIPS	65
	SCHEDULE -3 (C) UNUTILISED GRANTS FROM UGC, GOVERNMENT OF INDIA AND	66
	STATE GOVERNMENTS	00
	SCHEDULE -4 FIXED ASSETS	68
	SCHEDULE -4 A PLAN	69
	SCHEDULE-4 B NON – PLAN	70
	SCHEDULE-4 C-INTANGIBLE ASSETS	71
	SCHEDULE -4 (C) (i) PATENTS AND COPYRIGHTS	72
	SCHEDULE -4 D OTHERS	73
	SCHEDULE-5 : INVESTMENTS FROM EARMARKED/ENDOWMENT FUNDS	74
	SCHEDULE-5 (A) INVESTMENTS FROM EARMARKED/ENDOWMENT FUNDS (FUND WISE)	75
	SCHEDULE -6 - INVESTMENTS – OTHERS	76
	SCHEDULE -7 - CURRENT ASSETS	77
	SCHEDULE -8 - LOANS, ADVANCES & DEPOSITS	79
	SCHEDULE -9 - ACADEMIC RECEIPTS	82
	SCHEDULE 10 -GRANTS / SUBSIDIES (IRREVOCABLE GRANTS RECEIVED)	84

	SCHEDULE 11- INCOME FROM INVESTMENTS	85
	SCHEDULE 12- INTEREST EARNED	86
	SCHEDULE 13- OTHER INCOME	87
	SCHEDULE 14 - PRIOR PERIOD INCOME	89
	SCHEDULE 15 - STAFF PAYMENTS & BENEFITS (ESTABLISHMENT EXPENSES)	90
	SCHEDULE 15-A - STAFF PAYMENTS & BENEFITS (ESTABLISHMENT EXPENSES)	91
	SCHEDULE 16 - ACADEMIC EXPENSES	92
	SCHEDULE 17 - ADMINISTRATIVE AND GENERAL EXPENSES	93
	SCHEDULE 18- TRANSPORTATION EXPENSES	94
	SCHEDULE 19 - REPAIRS & MAINTENANCE	95
	SCHEDULE 20 - FINANCE COSTS	96
	SCHEDULE 21 - OTHER EXPENSES	97
	SCHEDULE 22- PRIOR PERIOD EXPENSES	98
	SCHEDULE 23- PLAN GENERAL EXPENSES	99
	SCHEDULE 24 - SIGNIFICANT ACCOUNTING POLICIES	100
	SCHEDULE 25- NOTES ON ACCOUNTS	101
	UTILISATION CERTIFICATE	102
	RECEIPTS AND PAYMENTS ACCOUNTS FOR THE FINANCIAL YEAR 2017-18	106
3	GPF ACCOUNT	109
	BALANCE SHEET AS AT MARCH 31,2018	110
	INCOME AND EXPENDITURE ACCOUNTS FOR THE YEAR ENDED 31.03.2018	112
	RECEIPTS AND PAYMENTS ACCOUNTS FOR THE FINANCIAL YEAR 2017-18	113
4	NPS ACCOUNT	114
	BALANCE SHEET AS AT MARCH 31,2018	115
	INCOME AND EXPENDITURE ACCOUNTS FOR THE YEAR ENDED 31.03.2018	116
	RECEIPTS AND PAYMENTS ACCOUNTS FOR THE FINANCIAL YEAR 2017-18	117

5	OVERSEAS TRAINING COURSE (OTC)	118
	BALANCE SHEET AS AT MARCH 31,2018	119
	INCOME AND EXPENDITURE ACCOUNTS FOR THE YEAR ENDED 31.03.2018	120
	RECEIPTS AND PAYMENTS ACCOUNTS FOR THE FINANCIAL YEAR 2017-18	121
6	PROJECT ACCOUNT	122
	BALANCE SHEET AS AT MARCH 31,2018	123
	INCOME AND EXPENDITURE ACCOUNTS FOR THE YEAR ENDED 31.03.2018	124
	RECEIPTS AND PAYMENTS ACCOUNTS FOR THE FINANCIAL YEAR 2017-18	125
7	CORPUS FUND ACCOUNT	126
	BALANCE SHEET AS AT MARCH 31,2018	127
	INCOME AND EXPENDITURE ACCOUNTS FOR THE YEAR ENDED 31.03.2018	128
	RECEIPTS AND PAYMENTS ACCOUNTS FOR THE FINANCIAL YEAR 2017-18	129
8	SWAYAM ACCOUNT	130
	BALANCE SHEET AS AT MARCH 31,2018	131
	INCOME AND EXPENDITURE ACCOUNTS FOR THE YEAR ENDED 31.03.2018	132
	RECEIPTS AND PAYMENTS ACCOUNTS FOR THE FINANCIAL YEAR 2017-18	133

NATIONAL INSTITUTE OF TECHINCAL TEACHERS TRAINING AND RESEARCH TARAMANI, CHENNAI – 600 113

# ANNUAL ACCOUNTS 2017-18 [REVISED]

# TABLE OF CONTENTS

# ANNUAL ACCOUNTS

1	ANNUAL ACCOUNTS	
	BALANCE SHEET AS AT 31.03.2018	1
	INCOME AND EXPENDITURE ACCOUNT FOR THE YEAR ENDED 31.03.2018	2
	SCHEDULE -1 CORPUS/CAPITAL FUND	3
	SCHEDULE -2 DESIGNATED/ EARMARKED / ENDOWMENT FUNDS	4
	SCHEDULE -2 A ENDOWMENT FUNDS	5
	SCHEDULE -3 CURRENT LIABILITIES & PROVISIONS	6
	SCHEDULE -3 (a) SPONSORED PROJECTS	8
	SCHEDULE -3 (b) SPONSORED FELLOWSHIPS AND SCHOLARSHIPS	9
	SCHEDULE -3 (C) UNUTILISED GRANTS FROM UGC, GOVERNMENT OF INDIA AND	10
	STATE GOVERNMENTS	10
	SCHEDULE -4 FIXED ASSETS	12
	SCHEDULE -4 A PLAN	13
	SCHEDULE-4 B NON – PLAN	14
	SCHEDULE-4 C-INTANGIBLE ASSETS	15
	SCHEDULE -4 (C) (i) PATENTS AND COPYRIGHTS	16
	SCHEDULE -4 D OTHERS	17
	SCHEDULE-5 : INVESTMENTS FROM EARMARKED/ENDOWMENT FUNDS	18
	SCHEDULE-5 (A) INVESTMENTS FROM EARMARKED/ENDOWMENT FUNDS (FUND WISE)	19
	SCHEDULE -6 - INVESTMENTS – OTHERS	20
	SCHEDULE -7 - CURRENT ASSETS	
	SCHEDULE -8 - LOANS, ADVANCES & DEPOSITS	23
	SCHEDULE -9 - ACADEMIC RECEIPTS	26
	SCHEDULE 10 -GRANTS / SUBSIDIES (IRREVOCABLE GRANTS RECEIVED)	28
	SCHEDULE 11- INCOME FROM INVESTMENTS	29

SCHEDULE 12- INTEREST EARNED	30
SCHEDULE 13- OTHER INCOME	31
SCHEDULE 14 - PRIOR PERIOD INCOME	33
SCHEDULE 15 - STAFF PAYMENTS & BENEFITS (ESTABLISHMENT EXPENSES)	34
SCHEDULE 15-A - STAFF PAYMENTS & BENEFITS (ESTABLISHMENT EXPENSES)	35
SCHEDULE 16 - ACADEMIC EXPENSES	36
SCHEDULE 17 - ADMINISTRATIVE AND GENERAL EXPENSES	37
SCHEDULE 18- TRANSPORTATION EXPENSES	38
SCHEDULE 19 - REPAIRS & MAINTENANCE	39
SCHEDULE 20 - FINANCE COSTS	40
SCHEDULE 21 - OTHER EXPENSES	41
SCHEDULE 22- PRIOR PERIOD EXPENSES	42
SCHEDULE 23- PLAN GENERAL EXPENSES	43
SCHEDULE 24 - SIGNIFICANT ACCOUNTING POLICIES	44
SCHEDULE 25- NOTES ON ACCOUNTS	45
UTILISATION CERTIFICATE	46
RECEIPTS AND PAYMENTS ACCOUNTS FOR THE FINANCIAL YEAR 2017-18	50
GPF ACCOUNT	
BALANCE SHEET AS AT MARCH 31,2018	52
INCOME AND EXPENDITURE ACCOUNTS FOR THE YEAR ENDED 31.03.2018	54
RECEIPTS AND PAYMENTS ACCOUNTS FOR THE FINANCIAL YEAR 2017-18	55
NPS ACCOUNT	
BALANCE SHEET AS AT MARCH 31,2018	56
INCOME AND EXPENDITURE ACCOUNTS FOR THE YEAR ENDED 31.03.2018	57
RECEIPTS AND PAYMENTS ACCOUNTS FOR THE FINANCIAL YEAR 2017-18	58

4	OVERSEAS TRAINING COURSE (OTC)		
	BALANCE SHEET AS AT MARCH 31,2018	59	
	INCOME AND EXPENDITURE ACCOUNTS FOR THE YEAR ENDED 31.03.2018	60	
	RECEIPTS AND PAYMENTS ACCOUNTS FOR THE FINANCIAL YEAR 2017-18	61	
5	PROJECT ACCOUNT		
	BALANCE SHEET AS AT MARCH 31,2018	62	
	INCOME AND EXPENDITURE ACCOUNTS FOR THE YEAR ENDED 31.03.2018	63	
	RECEIPTS AND PAYMENTS ACCOUNTS FOR THE FINANCIAL YEAR 2017-18	64	
6	CORPUS FUND ACCOUNT		
	BALANCE SHEET AS AT MARCH 31,2018	65	
	INCOME AND EXPENDITURE ACCOUNTS FOR THE YEAR ENDED 31.03.2018	66	
	RECEIPTS AND PAYMENTS ACCOUNTS FOR THE FINANCIAL YEAR 2017-18	67	
7	SWAYAM ACCOUNT		
	BALANCE SHEET AS AT MARCH 31,2018	68	
	INCOME AND EXPENDITURE ACCOUNTS FOR THE YEAR ENDED 31.03.2018	69	
	RECEIPTS AND PAYMENTS ACCOUNTS FOR THE FINANCIAL YEAR 2017-18	70	

NATIONAL INSTITUTE OF TECHNICAL TEACHERS TRAINING AND RESEARCH TARAMANI CHENNAI -600113 **BALANCE SHEET AS AT 31.03.2018** 

Rs.
R
2.
1
'n
2
E
4

SOURCES OF FUNDS	Cebedula	Current Year	Previous Year
26.1	ocileaule	2017-18	2016-17
CORPUS/CAPITAL FUND	1	403231607.52	258664276.03
DESIGNATED/ EARMARKED / ENDOWMENT FUNDS	2	360151.00	360151.00
CURRENT LIABILITIES & PROVISIONS	3	254996575.97	310344919.43
TOTAL		658588334.49	569369346.46
APPLICATION OF FUNDS	Schedule	Current Year 2016-17	Previous Year
FIXED ASSETS	4	246500559 00	233749516 ND
Tangible Assets		2000000	000000000000000000000000000000000000000
Intangible Assets			
Capital Works-In-Progress			
INVESTMENTS FROM EARMARKED / ENDOWMENT FUNDS	CJ.		
Long Term			
Short Term			
INVESTMENTS- OTHERS	9		
CURRENT ASSETS LOANS	7	93882477.49	24840659346
ADVANCES & DEPOSITS	8	318205298.00	89912916.00
			Contract and a service of

572069025.46

658588334.49

24 25

CONTINGENT LIABILITIES AND NOTES TO ACCOUNTS

SIGNIFICANT ACCOUNTING POLICIES

TOTAL

NATIONAL INSTITUTE OF TECHNICAL TEACHERS TRAINING AND RESEARCH TARAMANI CHENNAI -600113 INCOME AND EXPENDITURE ACCOUNT FOR THE PERIOD/YEAR ENDED 31.03.2018 i

ranticulars			
	Schedule	Current Year 2017-18	Previous Year 2016-17
INCOME:			
Academic Receipts	6	753150.00	744900.00
Grants / Subsidies	10	248966022.46	158964281.57
Income from investments	11	83220.00	5262400.00
Interest earned	12	38317.00	42003.00
Other Income	13	6075313.49	8134957.84
Increase/Decrease in Stock WIP			
Prior Period Income	14	222687.00	0.00
TOTAL (A)		256138709.95	173148542.41
EXPENDITURE			
Staff Payments & Benefits (Establishment expenses)	15	195905384.00	139946212.00
Academic Expenses	16	0.00	00.0
Administrative and General Expenses	17	15325474.46	11788053.39
Transportation Expenses	18	249524.00	268804.00
Repairs & Maintenance	19	2849694.00	2146785.00
Finance costs	20	0.00	00.0
Depreciation	4	9822049.00	7169023.00
Other Expenses	21	0.00	00.0
Prior Period Expenses	22	1153734.00	00:0
Plan General Expenses	23	34635946.00	22323585.57
TOTAL (B)		259941805.46	183642462.96
Balance being excess of Income over Expenditure (A-B) Transfer to / from Designated Fund			
Building fund Others (specify)			
Balance Being Surplus / (Deficit) Carried to Capital Fund		-3803095.51	-10493920.55
			1 Jun 10

24 25

	Particulars		Current Year	Previous Year
	Balance at the beginning of the year		258664276.03	201629248.58
:ppg	Contributions towards Corpus/Capital Fund Grants from UGC, Government of India and State Government to the utilized for capital expenditure		149176456.00	67528948.00
:ppg	Assets Purchased out of Earmarked Funds Assets Purchased out of Sponsored Projects, where ownership vests in the institution			
Add: Add:	Assets Donated/Gifts Received Outstanding Expenses 2016-17 Opening Diff		93,282.00	
		Total	407934014.03	269158196.58
Less:	Over statement of accrued interest FY 2016-17	1	-899311.00	
:bdd	Plan Grant Revenue Expenditure Excess of Income over expenditure transferred from the Income & Expenditure Account		-3803095.51	-10493920.55
5	Total		403231607.52	258664276.03
	(Deduct)Deficit transferred from the Income & expenditure Account			
	Balance at the year end			

SCHEDULE -1 CORPUS/CAPITAL FUND

ï

# SCHEDULE 2 - DESIGNATED/ EARMARKED / ENDOWMENT FUNDS

2		1		Amount in Rupees	Rupees
				Total	
Particulars	DWD	AICTE	Rajiv Gandhi	Current	Previous
	Scheme	SDP	N F/W	Year	Year
А.					
a) Opening Balance	293029.00	43100.00	24022.00	360151.00	360151.00
b) Additions during the year					
c) Income from investments made of the funds					
d) Accrued Interest on investments/Advances					
e) Interest on Savings Bank a/c					
f) Other additions (Specify nature)					
Total (A)		00 00 00		000111 00	00 11 1000
	233023.00	43100.00	24022.00	300151.00	360151.00
ä					
Utilisation/Expenditure towards objectives of funds					
i) Capital Expenditure					
ii) Advance to CPWD					
ii) Revenue Expenditure					
I OTAI (B)	00.00	0.00	0.00	0.00	0.00
Closing balance at the year end (A - B)	293029.00	43100.00	24022.00	360151.00	360151.00
Represented by					
Cash And Bank Balances					
Investments					
Interest accrued but not due					
Total					

SCHEDULE 2A ENDOWMENT FUNDS Specimen format of Sub Schedule to support the figures in the column "Endowment Funds" in the Schedule "Earmarked / Endowment Funds", forming part of the Balance Sheet.

e Total (10+11)	-	nulated	
Closing Balance	10 1	Endowment Accumulated Interest	
Expenditure on the object during the year	6	Ш	
Total	80	Accumulated Interest (4+6)	
То	7	Endowment (3+5)	
Additions during the Year	9	Interest	
Additions du	5	Endowment	
Opening Balance	4	Accumulated Interest	
Openinç	3	Endowment	
1. 2. Name of the SI.No Endowment			Total
1. SI.No			

c Notes

1. The total of Columns 3 & 4 will appear as the Opening Balance in the Column "Endowment Funds" in Schedule 2, of Earmarked Funds forming part of the Balance Sheet.

2. The total of Col. 9 should normally be less than the total of Col. 8, as only the interest is to be used for the expenditure on the object of the endowments, (except Endowments for Chairs)

3. There should not normally be a debit balance in the schedule. If in a rare case, there is a debit balance against any of the Endowment Funds,

the debit balance should appear on the Assets side of the Balance Sheet as "Receivables", in Schedule - 8 Loans, Advances & Deposits.

# SCHEDULE 3- CURRENT LIABILITIES & PROVISIONS

	Current Year 2017-18	Previous Year
A. CURRENT LIABILITIES		
. Deposits from Staff		
Caution Deposit for staff Quarters	70.000.00	70.000.00
Staff Quarters	241,582.00	41.582.00
2. Deposits from Students		
Caution Deposit for Ph.D	25,500.00	25,500.00
Scholarship for M.Tech - HRD Deposit	224,875.00	224,875.00
Boarding Charges - Hostel	42,480.00	42,480.00
Research Scholar - FIP	170,000.00	170,000.00
Emerging Area Course Fees Refundable	2,000.00	2,000.00
3. Sundry Creditors		
a) For Goods & Service		
Cofmow Equipments	81,889.00	81,889.00
Tamil Nadu Book House	2,731.00	2,731.00
b) Others	711,034.00	291.298.00
4. Deposit- Others (including EMD, Security Deposit)		
AICTE UKIERI Work shop		
Earnest Money Deposit	831,245.00	469,245.00
Community Hall Deposit	56,482.00	41,285.00
Caution Deposit for Canteen	8,000.00	8,000.00
Security Deposit	708,051.00	483,751.00
GSLIS		10,971.00
<ol><li>Statutory liabilities (GPF, TDS WC TAX, CPF, GIS, NPS):</li></ol>		
a) Overdue		
b) Others		
Property Tax Payable	130,382.00	130,382.00
Duties and Taxes	268,109.00	25,911.00

6. Other Current Liabilities	2	
a) Salaries		
b) Receipts against Sponsored Projects		
OTC	35,544,563.00	44,497,531.00
Project Account 2013-14	8,214,248.00	8,214,248.00
c) Receipts against sponsored fellowships & Scholarships		
d) Unutilsed Grants	190,909,637.97	195,452,116.43
e) Grants in advance		
f) Other funds : Corpus Fund	1,294,000.00	104,000.00
g) SWAYAM Sponsored Projects	1,546,461.00	49,500,000.00
h) Other Liabilities :		
SQQI	2,070,185.00	686,399.00
CPSC		31,921.00
NIWE	112.998.00	112,998.00
SP-02 IM&ID Anna U	55.863.00	
TNSCB PROG	881,290.00	
Training BHUTAN Pro	583,466.00	
Total (A)	244,787,071.97	300,721,113.43
B. PROVISIONS		
1. For Taxation		
2. Gratuity		
3. Superannuation Pension		
4. Accumulated Leave Encashment		
5. Trade Warranties /Claims		
6. Outstanding Expenses:		
Staff Salary	6,851,720.00	6,503,587.00
Pension Payments	3,357,784.00	3,041,252.00
Vehicle Maintenance	,	3.570.00
Electrical Maintenance		5,657.00
Audit Fees Payable		69,740.00
Total (B)	10,209,504.00	9,623,806.00
Total (A+R)	764 006 676 07	CV UPU PPC UPC

ò

7

SCHEDULE - 3 (a) SPONSORED PROJECTS

•

٩

							Amount in Kupees	
<del>.</del>	2. Name of the Project	Opening Balance on 1.4.2017	on 1.4.2017	5. Bereinte/	c	٢	Closing Balance on 31.3.2018	on 31.3.2018
SI. No.		3. Credit	4. Debit	Recoveries during the year	o. Total	Expenditure during the year	8. Credit	9. Debit
	IDDS	686,399.00		1,570,986.00	2,257,385.00	187,200.00	2,070,185.00	
	CPSC	31,921.00			31,921.00	48,350.00	(16,429.00)	
	NIWE PROGRAMME	112,998.00			112,998.00		112,998.00	
	SP-02 IM&ID Anna U			55,863.00	55,863.00		55,863.00	
	TNSCB PROG			881,290.00	881,290.00		881,290.00	
	Training BHUTAN Pro			583,466.00	583,466.00		583,466.00	
	SWAYAM PROJECT	49,500,000.00			49,500,000.00	49,500,000.00		
	Total	50,331,318.00		3,091,605.00	53,422,923.00	235,550.00	3.687.373.00	1

1. The Projects may be listed agency-wise, with sub-totals for each agency.

2. The total of Col. 8 (Credit) will appear under the above head on the liabilities side of the Balance Sheet (Schedule 3).

3. The total of Col. 9 (Debit) will appear as Receivables in Schedule 8, Loans, Advances and Deposits, on the Assets side of the Balance Sheet.

SCHEDULE 3 (b) SPONSORED FELLOWSHIPS AND SCHOLARSHIPS

1.4

1. SI No	2. Name of Sponsor	Openin, As On 0	Opening Balance As On 01.04.2017	Trans During	Transactions During the year	Closing Ba	Closing Balance As On 31.03.18
ć.		3	4	5	9	2	00
		Cr.	Dr.	Cr.	Dr.	Cr.	Dr.
<del></del>	University Grants Commission						
2	Ministry						
e	Others (Specify individually)						
	Total						

Note:

1. The total of Column 7, (Credit) will appear under the above head, on the liabilities side of the Balance Sheet (Schedule 3).

2. The total of Column 8 (Debit) will appear as Receivables on the Assets side of the Balance Sheet in Schedule 8 (Loans, Advances and Deposits).

10
Ľ
~
10
5
5
5
H.
2
5
5
O
ш
F
A
E
0
0
Z
4
-
4
0
Z
H
0
F
Z
ш
Z
Z
R
ш
>
0
O
0
O
Š
-
N
Q
DZ.
<u>u</u> _
S
E
Z
4
DZ.
G
0
ш
S
-
=
5
2
5
2
2
9
3
111
_
2
D
ш
I
S
S

·	Current Year 2017-18	Year P	Previous Year 2016-17
A. Plan grants: Government of India			
Balance B/F			
Add: Receipts during the year			
	Total (a)		
Less Refunds			
Less: Utilized for Revenue Expenditure			
Less: Utilized for Capital expenditure			
	Total(b)	-	
Unutilized carried forward (a-b)		T	
B. UGC grants: Plan			
Balance B/F			
Receipts during the year		-	
	Total (c)		
Less Refunds		Ì	
Less: Utilized for Revenue Expenditure			
Less: Utilized for capital expenditure		T	
	Total (d)	T	

C. UGC Grants Non Plan	
Balance B/F	
Receipts during the year	
	Total (e)
Less Refunds	
Less: Utilized for Revenue Expenditure	
Less: Utilized for capital expenditure	
	Total (f)
Unutilized carried forward (e - f)	
D. Grants from State Govt.	
Balance B/F	
Receipts during the year	
	Total (g)
Less: Utilized for Revenue Expenditure	
Less: Utilized for capital expenditure	
	Total (h)
Unutilized carried forward (g - h)	
*Grand Total (A+B+C+D)	

X

- Unutilized grants includes advances on Capital Account

- Unutilized grants include grants received in advance for the next year

- Unutilized grants are represented on the Assets side by Bank balances, Short term Deposits with Banks and Advances

on Capital Account

\$
h
ш
SSI
4
-
XEC
5
-
-
A
щ
5
ñ
Ш
T
Ö
S

••
-
n
_

1										and a survey of the second sec	2.2.2
SI.			Gross Block				Depreciation fo	Depreciation for the Year 2017-18		Net Block	ock
No.	Assets Heads	Op Balance	Additions	Deductions	Closing	Dep Opening	-	Deductions /	Total	31.03.18	31.03.17
		01.04.2017			Balance	Balance	for the Year	Adjustment	Depreciation		
-	Land :Free Hold	268500			268500	0			0	268500	268500
2	Site Development		T		0	0			0	C	
3	Buildings	64022516	133127853		197150369	12419056	3943007		16362063	193207362	64022516
4	Roads & Bridges				0				C		
5	Tubewells & Water Supply				0						
9	Sewerage & Drainage				0						
1	Electrical Installation and equipment	89916			89916	38882	4496		43378	8542	80016
8	Plant & Machinery	10842442			10842442	46	54		5178397	103	10842442
6	Scientific & Laboratory Equipment				0	0			0	U	1171001
10	Office Equipment	11918903	7142011		19060914	1810848	1429569		3240417	17631345	11918903
11	Audio Visual Equipment				0	0			C	0	0001011
12	Computers & Peripherals	8214964	2811483		11026447	7590495	2205289		9795784	8821158	8214964
	Furniture, Fixtures & Fittings	4449298	566504		5015802	1592766			1968951	4639617	449298
0.1	Vehicles	235631			235631	166429			189992		235631
15	Lib. Books & Scientific Journals	1968368			1968368	1275241	196837		1472078		1968368
16	Smart Classroom				0	0			C		
17	Small Value Assets	3006369	333270		3339639	932989	250473		1183462	3089166	3006369
1	Total (A)	105016907	143981121	0	248998028	30462981	8971541	0	39434522	240026487	105016907
18	Capital Work in Progress										
	Class Room Construction WIP	121204006		121204006	0				C	C	121204006
	Building Renovation WIP	2699679		2699679	0					P C	2699679
-	Computers-WIP	0	4744720		4744720					4744720	2699679
	Total (B)	123903685	4744720		4744720					4744720	126603364
ä	Intangible Assets	Op Balance 01.04.2017	Additions	Deductions	CI Balance	Dep Opening Balance	Depreciation for the Year	Deductions / Adjustments	Total Depreciation	31.03.18	31.03.17
	Computer Software	2126269			2126269	1,417,512.00	850508		2268020	1275761	2126269
	E-Journals	2976	450615		453591				4	453591	2976
17	Patents										
	Total (C)	2129245	450615		2579860	1,417,512.00	850508	0	2268020	1729352	2129245

Note: The figure in Column "Deductions' under Gross Block against the head Capital Work in Progress represents the transfer from Work in Progress to Assets during the year,

41,702,542.00 246500559 233749516

0

9822049

256322608 31,880,493.00

0

149176456

231049837

Grand Total (A+B+C)

The figures in column "Additions during the year under Gross Block against Assets 1 to 14 include transfer from Work in Progress during the year, as well as further acquisitions during the year.

Z	
2	
A	
E	
Ы	
B	
E	
Ś	

•

ount in Rupees	Amount in Rupees		
Ame		Amount in Rupees	0.000

SI.			Gros	Gross Block		G	enreciation	Depreciation for the Year 2015-16	15-16	Net Block	slock
No.	Assets Heads	Op Balance	Additions	Deductions	CI Balance	Dep - Opening	Depreciati on for the	Deductions /	Total	31.03.2018	31.03.2017
		01.04.2017				Balance	Year	Adjustment	Deprecia-tion		
-	Land										
2	Site Development										
3	Buildings										
4	Roads & Bridges										
5	Tubewells & Water Supply										
9	Sewerage & Drainage										
2	Electrical Installation and equipment.										
∞	Plant & Machinery										
6	Scientific & Laboratory Equipment				IIN				1		
10	-										
11	Audio Visual Equipment										
12	Computers & Peripherals										
13	Furniture, Fixtures & Fittings										
14	Vehicles										
15	Lib. Books & Scientific Journals										
16	Small Value Assets										
	Total (A)										
17	Capital Work in Progress (B)										
S.No	o Intangible Assets	Op Balance 01.04.2016	Additions	Deductions	CI Balance	Dep Opening Balance	Amortizati on for the Year	Deductions/ Adjustments	Total Amortization/ Adjustments	31.03.18	31.03.17
18	Computer Software										
19	E-Journals				Nil						
20	Patents										
	Total (C)										
	Grand Total (A+B*C)										

13

			Gros	Gross Block		D	epreciation	Depreciation for the Year 2015-16	15-16	Net Block	lock
	Assets Heads	Op Balance 01.04.2017	Additions	Deductions	CI Balance	Dep Opening Balance	Depreciati on for the Year	Deductions / Adjustment	Total - Deprecia-tion	31.03.2018	31.03.2017
	lopment										
	Bridges										
	Tubewells & Water Supply										
	Sewerage & Drainage										
	Electrical Installation and equipment .										
	lachinery										
	Scientific & Laboratory Equipment				Nil						
	uipment										
	Audio Visual Equipment										
	Computers & Peripherals										
	Furniture, Fixtures & Fittings										
14 Vehicles											
15 Lib. Books	Lib. Books & Scientific Journals										
16 Small Valu	Small Value Assets										
Tc	Total (A)										
17 Capital We	Capital Work in Progress (B)										
S.No	Intangible Assets	Op Balance 01.04.2016	Additions	Deductions	Cl Balance	Dep Opening Balance	Amortizati on for the Year	Deductions/ Adjustments	Total Amortization/ Adjustments	31.03.18	31.03.17
18 Computer	Computer Software	Contraction (1)									
	S				IIN						
20 Patents											
Tota	Total (C)										
Grand	Grand Total (A+B*C)										

\$

SCHEDULE 4 C- INTANGIBLE ASSETS

L

 $\sim \chi$ 

k

		Gross Block	llock		Depreciation Block	on Block			Net E	Net Block
Asset Heads	Op. Balance 01.4.2017	Additions	Op. Balance 01.4.2017 Additions Deductions Cl. Balance	Cl. Balance	Depreciation/ Amortizations Opening Balance	Depreciation/ Amortization for the year	Deductions/ Adjustment	Total Depreciation/ Amortization	31.03.18 31.03.17	31.03.17
Patents & Copyrights	Ì.				IIN					
2 Computer Software										
E - Journals										

Particulars	Op. Balance	Addition	Gross	Amortization	Net Block 2017-18	Net Block 2016-17
A. Patents Granted 1 Balance as on 31.03.14 of Patents obtained in 2008-09 (Original Value - Rs/-) 2 Balance as on 31.03.14 of Patents obtained in 2010-11 (Original Value-Rs/-) 3 Balance as on 31.03.14 of Patents obtained in 2012-13 (Original Value - Rs/-) 4 Patents granted during the Current Year			Z			
Total						
Particulars	Op. Balance	Addition	Gross	Patents Granted/Rejected	Net Block 2017-18	Net Block 2016-17
B. Patents Pending in respect of Patents applied for 1 Expenditure incurred during 2009-10 to 2011-12 2 Expenditure incurred during 2013-14			Nil			

Note: The addition in Part A (patents granted), will be the figure of patents granted during the year, transferred from Part B (column - Patents granted/rejected). The amount against grants rejected during the year is written off in the Income and Expenditure Account.

Total

C. Grand Total (A+B)

S	
ĥ	
Ξ	
O	
\$	
щ	
5	
T.	
š	
	SCHEDULE 4D OTHERS

		Gross Block	ock		ŏ	Depreciation for the Year 2017-18	ne Year 2017-18		Net Block	ock
Assets Heads 0	Op Balance 01.04.2017	Additions	Deductions	CI Balance	Dep Opening Balance	Depreciation for the Year	Deductions / Adjustment	Total Depreciation	31.03.18	31.03.17
Land										
Site Development										
Buildings										
Roads & Bridges										
Tubewells & Water Supply										
Sewerage & Drainage				IIN						
Electrical Installation and equipment										
Plant & Machinery										
Scientific & Laboratory Equipment										
Office Equipment										
Audio Visual Equipment										
Computers & Peripherals										
Furniture, Fixtures & Fittings										
Vehicles										
Lib. Books & Scientific Journals										
Small Value Assets										
								-		
Total:			1							
17 Capital Work in Progress										
Grand Total										

17

Note: The additions during the Year include additions from:

: :

: 1

Gifted

Earmarked Funds

Sponsored Projects

Own Funds Total SCHEDULE 5 : INVESTMENTS FROM EARMARKED/ ENDOWMENT FUNDS

t

Amount in Rupees

		Current Year 2017-18	Previous Year 2016-17
-	In Central Government Securities		
2	In State Government Securities		
3	Other approved Securities		
4	Shares		
2	Debentures and Bonds		
9	Term Deposits with Banks		
~	7 Others (to be specified)		
	Total		

WISE)	
(FUND	
SONU	
MENT F	
SCHEDULE 5 (A) INVESTMENTS FROM EARMARKED/ ENDOWMENT FUNDS (FUND WISE)	
KED/ E	
ARMAF	
ROM E	
ENTS F	
/ESTMI	
(A) INV	
DULE 5	
SCHEI	

-			
SI. No.	Funds	Current Year (2017-18)	Previous Year (2016-17)
1			
2			
ę			
4			
5	Endowment Fund Investments		
	Total		

Note: The Total in this sub scheudle will agree with the total in Scheudle 5.

SCHEDULE 6 - INVESTMENTS - OTHERS

	Current Year 2017-18	Previous Year 2016-17
1. In Central Government Securities		
2. In State Government Securities		
3. Other approved Securities		
4 Shares		
5, Debentures and Bonds		
6. Others (to be specified)		
TOTAL		

#### SCHEDULE 7 - CURRENT ASSETS

	Current Year	Previous Year
	2017-18	2016-17
1. Stock:		
a) Stores and Spares		
b) Loose Tools		
c) Publications		
d) Laboratory chemicals, consumables and glass ware		
e) Building Material	6.376.00	6.376.00
f) Electrical Material	101.200.00	101.200.00
g) Stationery		
h) Water supply material		
i) Postage	12.658.00	12 658 00
2. Sundry Debtors:		
a) Debts Outstanding for a period exceeding six months		
b) Others :	33.240.00	33,240,00
3. Closing Cash and Bank Balances :		
a) With Scheduled Banks:		
-In Current Accounts		
- In term deposit Accounts		
-In Savings Accounts		
In Cash Balance (Misc)	71,447.00	
In Bank Balance	64,403,257.32	218,999,970.29
In Bank Balance Rajiv Gandhi National Fellowship	4,605.90	4,490.90
In Bank Balance Athletic	26,643.27	25,608.27
Fund Transfer		
AXIS Bank OTC Transfer	11,876,994.00	11,876,994.00
CANARA Bank OTC Transfer	17,346,056.00	17,346,056.00
b) With non-Scheduled Banks:		
- In term deposit Accounts		
- In Savings Accounts		
4. Post Office- Savings Accounts		
TOTAL	93.882.477.49	248.406.593.46

#### **ANNEXURE - A**

197

Amount in Rupees

	Amount in Rupees
I. Savings Bank Accounts	
1 Grants from UGC A/c	
2 University Receipts A/c	
3 Scholarship A/c	
4. Academic Fee Receipt A/c	
5. Development (Plan) A/c	
6. Combined Entrance Exams(CBT) A/C	
7. UGC Plan Fellowship A/c	
8. Corpus Fund A/c (EMF)	
9. Sponsored Projects Fund A/c	
10. Sponsored Fellowship A/c	
11. Endowment & Chair A/c (EMF)	
12. UGC JRF Fellowship A/c (EMF)	
13. HBA Fund A/c (EMF)	
14. Conveyance A/c (EMF)	
15. UGC Rajiv Gandhi National Fellowship A/C (EMF)	
16. Academic Development Fund A/c (EMF)	
17. Deposit A/c	
18. Student Fund A/c	
19. Student Aid Fund A/c	
20. Plan Grants for specific schemes	
II. Current Account	
III. Term Deposits with Schedule Banks	
Total	

DEPOSITS
oð
ADVANCES &
3
AD
-OANS,
5
8
щ
5
SCHEDULE (

.

	Current Year 2017-18	Previous Year 2016-17
1. Advances to employees: (Non-interest bearing)		
a) Salary		
b) Festival	189,199.00	255,349.00
c) Medical Advance	13,080.00	374,502.00
d) Other (to be specified)		
Computer Advance	197,000.00	371,800.00
Conveyance Advance	138,590.00	236,330.00
Flood Loan Advance	12,200.00	131,000.00
Persons with Disabilities	13,893.00	13,893.00
Loan to PF a/c	50,000.00	
2. Long Term Advances to employees: (Interest bearing)		
a) Vehicle Ioan		
b) Home loan : House building advance	93,609.00	145,633.00
c) Others (to be specified) Other staff	9,237.00	9,237.00
3. Advances and other amounts recoverable in cash or in kind or for value to be received:		
a) On Capital Account		
b) Permanent advance	431,100.00	337,100.00
c) Temporary Advance	318,300.00	221,200.00
d) Entrepreneurship prog	229,977.00	1
e) Others :	92,242.00	92,242.00
f) Advances to suppliers :		
4. Prepaid Expenses		
a) Insurance		46,607.00
b) E Journal Subscription		450,615.00
c) AMC Lab and Office Fourinment		196 012 00

5. Deposits		
a) Telephone	93,308.00	93,308.00
b) Lease Rent	•	
c) Electricity		
d) AICTE, if applicable		
e) Others (to be specified)		
Community Hall Deposit	673.00	900.006
Security Deposit with Industry	275.00	275.00
Security Deposit with MES	411,969.00	411,969.00
EC Security Deposit	2,551.00	2,551.00
ECH Deposit	1,000.00	1,000.00
Deposit with SE PWD	152.00	152.00
Deposit Vehicle Maintenance	5,000.00	20,000.00
Deposit with CPWD	177,926,194.00	81,574,243.00
Deposit with Indian Oil Corporation	10,700.00	10,700.00
Deposit with Post Office	100.00	100.00
Deposit with Fuel Firm	15,000.00	15,000.00
Deposit with Court	447,000.00	936,688.00
Deposit - Stationery	5,000.00	5,000.00
Deposit - ECV	2,500.00	2,500.00
MLNN Deposit	10,000.00	10,000.00
6. Income Accrued:		
a) On Investments from Earmarked/ Endowment Funds		
b) On Investments-Others		
c) On Loans and Advances		
d) Others (includes income due unrealized)		
Interest Accrued	83,220.00	2.403.732.00

7. Other - Current assets receivable from UGC/sponsored projects		
a) Debit balances in Sponsored Projects :SWAYAM Project Expenses Recoverable	1,550,409.00	1,550,409.00
b) Debit balances in Sponsored Fellowships & Scholarships		
AICTE Summer School		
AICTE Winter School		
National Ws on KOHA	33,228.00	
Board of Apprentices Training	1,968.00	1,968.00
GSLIS	27,689.00	
c) Grants Receivable	135,650,000.00	
d) Other : CPSC	16,429.00	
E) Income receivable	122,506.00	
8. Claims Receivable		
		and the week of
TOTAL	318,205,298.00	89,912,916.00

ì,

Note:

1. If revolving funds have been created for House Building, Computer and Vehicle advances to employees, the advances will appear as part of Earmarked/endowment Funds. The balance against these Interest-bearing advances will not appear in this schedule.

## **SCHEDULE 9 - ACADEMIC RECEIPTS**

	Current Year	Previous Year
	2017-18	2016-17
FEES FROM STUDENTS		
Academic		
1. Tuition fee Ph D	230,500.00	470,500.00
Tuition fee M. Tech		
2. Admission fee Ph D	26,000.00	6,000.00
Admission fee M.Tech		
3. Enrolment fee/Course Fees	496,650.00	60,000.00
4. Library Admission fee		
5. Laboratory fee		
6. Art& Craft fee		
7. Registration fee		
8. Syllabus fee		
Total (A)	753,150.00	536,500.00
Examinations		
1. Admission test fee		
2. Annual Examination fee		
3. Mark sheet, certificate fee		
4. Entrance examination fee		
Total (B)		1

Other Fees		
1. Identity card fee		
2. Fine/ Miscellaneous fees		
3. Medical fee		
4. Transportation fee		
5. Hostel fee		
Total (C)		-1
Sale of Publications		
1. Sale of Admission/Application forms		5,500.00
2. Sale of syllabus and Question Paper, etc.		
3. Sale of prospectus including admission forms		
Total (D)		5,500.00
Other Academic Receipts		
1. Registration fee for workshops, programmes		
2. Registration fees (Academic Staff College)		
3. IDDI Receipts		202,900.00
Total (E)	1	202,900.00
GRAND TOTAL (A+B+C+D+E)	753.150.00	744.900.00

Note:

such amount should be recognized to the Capital Fund. Otherwise such fees will be appropriately incorporated in this schedule In case fees like entrance fee, subscriptions etc are material and are in the nature of capital receipts,

27

SIDIES (IRREVOCABLE GRANTS RECEIVED)	<b>ABLE GRANTS</b>	<b>ABLE GRANTS</b>
<b>ABLE GRANTS</b>	<b>ABLE GRANTS</b>	<b>ABLE GRANTS</b>
SIDIES (IRREVOCABLE	NTS / SUBSIDIES ( IRREVOCABLE	E 10 - GRANTS / SUBSIDIES ( IRREVOCABLE
SIDIES (IRR	NTS / SUBSIDIES ( IRR	E 10 - GRANTS / SUBSIDIES ( IRR
	NTS / SUBS	E 10 - GRANTS / SUBS

Particulars	-	PLAN GOI	O			NON PLAN	GOI		Current Year	Previous Year
	nec	Plan Capital	Plan General	Total Plan	N DON	Non Plan Salary	Non Plan General	Total Non Plan	Total 2017-18	Total 2016-17
Balance B/F		138,650,324.00	14,132,184.43	152,782,508.43		54,327,033.00	(11,657,425.00)	42,669,608.00	195,452,116.43	159,345,346.00
Add: Receipts during the year		78,750,000.00	193,850,000.00	272,600,000.00		111,500,000.00	9,500,000.00	121,000,000.00	393,600,000.00	262,600,000.00
Total		217,400,324.00	207,982,184.43	425,382,508.43		165,827,033.00	(2,157,425.00)	163,669,608.00	589,052,116.43	421,945,346.00
Less: Refund to UGC					-					
Balance		217,400,324.00	207,982,184.43	425,382,508.43		165,827,033.00	(2,157,425.00)	163,669,608.00	589,052,116.43	421,945,346.00
Less: Utilised for Capital expenditure (A)		149,176,456.00		149,176,456.00	1			1	149,176,456.00	67,528,948.00
Balance		68,223,868.00	207,982,184.43	276,206,052.43		165,827,033.00	(2,157,425.00)	163,669,608.00	439,875,660.43	354,416,398.00
Less: utilized for Revenue Expenditure (B)			53,060,638.46	53,060,638.46	-	195,905,384.00		195,905,384.00	248,966,022.46	158,964,281.57
Balance C/F (C)		68,223,868.00	154,921,545.97	223,145,413.97		(30,078,351.00)	(2,157,425.00)	(32,235,776.00)	190,909,637.97	195,452,116.43

A- Appears as addition to Capital Fund as well as additions to Fixed Assets during the year.
 B- Appears as income in the Income & Expenditure Account.
 C- Appears under Current Liabilities in the Balance Sheet and will become the opening balance next year.

	Earmarked / Endowment Funds	wment Funds	Other Investments	nents
Particulars	Current Year 2017-18	Previous Year 2016-17	Current Year 2017-18	Previous Year 2016-17
1. Interest				
a. On Government Securities				
b. Other Bonds/Debentures				
2. Interest on Term Deposits/SFD				2,858,668.00
<ol> <li>Income accrued but not due on Term Deposits/Interest bearing advances to employees</li> <li>Interest on Savings Bank Accounts</li> </ol>			83,220.00	2,403,732.00
5. Others:				
Total			83,220.00	5,262,400.00
Transferred to Earmarked/Endowment Funds				
Balance	Nil	Nil	1-	

Note: Interest accrued but not due on Term Deposits from HBA fund, conveyance advance fund and Computer Advance fund and on interest bearing advances to employees will be included here (Item 3), only where Revolving funds (EMF) for such advances have been set up.

SCHEDULE 12:- INTEREST EARNED

Particulars	Current Year 2017-18	Previous Year 2016-17
1. On Savings Accounts with scheduled banks	2,549.00	1,172.00
2 On Loans		
a. Employees/Staff		
b. Others : i) Interest on Conveyance Advance	14,670.00	16,550.00
ii) Interest on Computer Advance	21,098.00	24,281.00
3. On Debtors and Other Receivables		
Total	38,317.00	42,003.00

Note:

1. The amount against item 1, in respect of Bank Accounts of Earmarked/Endowment Funds is dealt with in

Schedule 11 (First Part) and Schedule 2.

2. item 2(a) is applicable only if Revolving funds have not been constituted for such advances.

٠

SCHEDULE 13- OTHER INCOME - Items of material amounts included in Miscellaneous Income should be separately disclosed.

ð

A. Income from Land & Buildings	Current Year Previous Year 2017-18 2016-17	Previous Year 2016-17
1. Hostel Room Rent	366,053.00	101,060.00
2. License fee	434,361.00	139,495.00
<ol><li>Hire Charges of Auditorium/Play ground/Convention Centre, etc</li></ol>		
4. Electricity charges recovered		
5. Water charges recovered		
6. Tender Fees	5,600.00	
7. Staff Quarters Rent	1,456,919.00	1,082,288.00
8. Guest House Room Rent	88,200.00	5,237,185.00
9. Rent for Institute Premises		
10. Community Hall Rent		5,320.00
Total	2.351.133.00	6.565.348.00
B. Sale of institute's publications		
1. Sale of Books and CD's	101,832.00	9,300.00
C. Income from holding events		
1. Gross Receipts from annual function/ sports carnival		
Less: Direct expenditure incurred on the annual function/ sports carnival		
2. Gross Receipts from fetes		
Less: Direct expenditure incurred on the fetes		
3. Gross Receipts for educational tours		
Less: Direct expenditure incurred on the tours		
4. Others : Remn to instituite Faculty staff	75,000.00	
Institute Overhead Project		
Faculty Development Prog	151,100.00	
SOOI		
Misc Revenue Receipts	1,045,422.03	835,712.75
Total	3.724.487.03	7.410.360.75

D. Others		Current Year	Previous Year
		2017-18	2016-17
<ol> <li>Income from consultancy</li> </ol>			
2. RTI fees			50.00
<ol><li>Income from Royalty</li></ol>		1.676.46	281.661.09
<ol><li>Sale of application form (recruitment)</li></ol>	tment)		
5. Misc. receipts (Sale of tender form, waste paper, etc.)	orm, waste paper, etc.)		
Machinery scrap items		864.000.00	
<ol><li>Profit on Sale/disposal of Assets</li></ol>	ts		
a) Owned assets			185.000.00
b) Assets received free of cost	of cost		
<ol> <li>Grants/Donations from Instituti</li> </ol>	7. Grants/Donations from Institutions, Welfare Bodies and International Organizations		
8 Others (specify)			
STD			
Training Programme for Bhutan Participants	n Participants	1.300.000.00	
AICTE UKIERI Workshop		185,150.00	257.886.00
6th PCP Pay Recovery Salary			
Total		2,350,826.46	724,597.09
Granc	Grand Total (A+B+C+D)	6 075 313 49	R 134 957 84

## SCHEDULE 14 - PRIOR PERIOD INCOME

Amount in Runees

-

		conday in maning
Particulars	Current Year 2017-18	Previous Year 2016-17
1. Academic Receipts		
2. Income from Investments		
3.Interest earned		
4. Other Income	222,687.00	
Total	222,687.00	

SCHEDULE 15 - STAFF PAYMENTS & BENEFITS (ESTABLISHMENT EXPENSES)

These shall be classified separately for teaching and non-teaching staff adhoc staff, o Arrears of DA, Salary Arrears due to increment shall be shown separately

2,348,809.00 484,085.00 87,674,636.00 413,267.00 553,799.00 606,405.00 83,268,271.00 1 Total Amount in Rupees Previous Year 2016-17 87,674,636.00 83,268,271.00 413,267.00 2,348,809.00 553,799.00 484,085.00 606,405.00 Non Plan Plan 19,285.00 208,137.00 2,350,637.00 367,811.00 626,275.00 122,034,270.00 118,462,125.00 ī Total Current Year 2017-18 122,034,270.00 118,462,125.00 2,350,637.00 367,811.00 626,275.00 19,285.00 208,137.00 Non Plan Plan 1) Others: Professional Development Allowance b) Allowances and Bonus(Adhoc Bonus) d) Contribution to Other Fund (specify) f) Retirement and Terminal Benefits h) Medical facility/Reimbursement c) Contribution to Provident Fund ) Children Education Allowance TOTAL e) Staff Welfare Expenses a) Salaries and Wages g) LTC facility ) Others

SCHEDULE 15 A - EMPLOYEES RETIREMENT AND TERMINAL BENEFITS

			X	VIIIOUILI III IIIOOIIIV
Opening Balance as on 1.4.2017 Addition: Capitalized value of Contributions Received from other Organizations	Pension	Gratuity	Leave Encashment	Total
Total (a)				
Less: Actual Payment during the Year (b)	51,551,460.00	4,790,273.00	5,515,332.00	61,857,065.00
Balance Available on 31.03 c (a-b)				4
Provision required on 31.03 as per Actuarial Valuation (d)				
A. Provision to be made in the Current year (d - c)				79
B. Contribution to New Pension Scheme	1,507,217.00			1,507,217.00
C. Medical Reimbursement to Retired Employees				1
D. Travel to Hometown on Retirement				
E. Deposit Linked Insurance Payment				
F. Commutation of Pension	9,193,654.00			9,193,654.00
G. Leave salary and pension contribution	1,313,178.00			1,313,178.00
	63,565,509.00	4,790,273.00	5,515,332.00	73,871,114.00
Total (A+B+C+D+E)				

Note:

The total (A+B+6+D+E)In this sub Schedule will be the figure against Retirment and Terminal Benefits in Schedule 15.
 Items B.C.D&E will be accounted on accrual basis and will include bills preferred but outstanding for payment on 31/3.

SCHEDULE 16 - ACADEMIC EXPENSES

Ł

•

Amount in Rupees

5

	Cu	Current Year 2017-18	-18	Pre	Previous Year 2016-17	6-17
	Plan	Non Plan	Total	Plan	Non Plan	Total
a) Laboratory expenses						
b) Field work/Participation in Conferences						
c) Expenses on Seminars/Workshops						
d) Payment to visiting faculty						
e) Examination						
f) Student Welfare expenses						
g) Admission expenses						
h) Convocation expenses						
i) Publications						
j) Stipend/means-cum-merit scholarship						
k) Subscription Expenses						
1) Others (specify)						
TOTAL		1	•		•	

# SCHEDULE 17 - ADMINISTRATIVE AND GENERAL EXPENSES

Amount in Rupees

	-	Current Year 2017-18	017-18		Previous Year 2016-17	2016-17
	Plan	Non Plan	Total	Plan	Non Plan	Total
A Infrastructure			1			
a) Electricity and power		4,025,733.80	4,025,733.80		3,847,507.00	3,847,507.00
b) Water charges		1,821,341.00	1,821,341.00		829,244.00	829,244.00
c) Insurance			1			
d) Rent, Rates and Taxes (including property tax)			,			-
Property Tax						>ì.
Service Tax			1			
Water Tax		55,706.00	55,706.00		27,010.00	27,010.00
B Communication			-			
e) Postage and Stationery		136,214.00	136,214.00		89,924.00	89,924.00
f) Telephone, Fax and Internet Charges		381,213.46	381,213.46		426,459.00	426,459.00
C Others			•			
g) Printing and Stationery (consumption)			1.2			
h) Travelling and Conveyance Expenses		1,590.00	1,590.00		8,707.00	8,707.00
i) Hospitality						i
j) Auditors Remuneration		98,270.00	98,270.00		69,740.00	69,740.00
k) Professional Charges : Legal Charges		492,100.00	492,100.00		219,000.00	219,000.00
i) Advertisement and Publicity		89,004.00	89,004.00		68,334.00	68,334.00
m) Magazines & Journals			L			1
n) Others : Repairs		341,278.00	341,278.00			1
Contingencies		2,852,529.20	2,852,529.20		1,542,488.39	1,542,488.39
Security Charges		5,030,495.00	5,030,495.00		4,643,835.00	4,643,835.00
Misc Expenditure :			1			1
UNIFORM					15,805.00	
TOTAL		15,325,474.46	15,325,474.46		11,788,053.39	11,772,248.39

SCHEDULE 18- TRANSPORTATION EXPENSES

•

Amount in Rupees

Darticulare	0	Current Year 2017-18	17-18	Pr	Previous Year 2016-17	16-17
	Plan	Non Plan	Total	Plan	Non Plan	Total
1 Vehicles (owned by institution)			ł	1		÷
a) Running expenses			4			÷
b) Repairs & maintenance		249,524.00	249,524.00		268,804.00	268,804.00
c) Insurance expenses			•			•
2 Vehicles taken on rent/lease			i.			4
a) Rent/lease expenses			4			1
3 Vehicle (Taxi) hiring expenses			•			1
Total		249,524.00	249,524.00 249,524.00		268,804.00	268,804.00 268,804.00

Darticulare		Current Year 2017-18	17-18	1	Previous Year 2016-17	16-17
	Plan	Non Plan	Total	Plan	Non Plan	Total
a) Buildings			i.			1
b) Furniture & Fixtures						4
c) Plant & Machinery			hár			
d) Office Equipment : A C			÷.		305,720.00	305,720.00
e) Computers			14			a.
f) Laboratory & Scientific equipment			i			<u>'</u>
g) Audio Visual equipment			÷			a.
h) Cleaning Material & Services			4			ł
i) Book binding charges			4			6
j) Gardening			ł			A
k) Estate Maintenance						1
I) Others : Guest House Expenditure			1		338,980.00	338,980.00
m) Electrical Maintenance		2,849,694.00	2,849,694.00		1,252,371.00	1,252,371.00
n) Hostel Expenditure					249,714.00	249,714.00
TOTAL		2,849,694.00	2,849,694.00		2.146.785.00	2.146.785.00

SCHEDULE 19 - REPAIRS & MAINTENANCE

### SCHEDULE 20 - FINANCE COSTS

Amount in Rupees

Particulars	Cur	Current Year 2017-18	~	Pre	Previous Year 2016-17	16-17
2	Plan	Non Plan	Total	Plan	Non Plan	Total
a) Bank charges						
b) Others: Interest on Service Tax						,
Total						3

Note:-

If the amount is not material, the head Bank charges could be omitted and these could be accounted as Administrative expenses in Schedule 17.

(	S	ľ
J	ш	l
Ì	S	l
ŝ	Z	l
ļ	Ц	l
1	5	l
í		l
ā		l
1	r	l
ģ	뿌	l
ì	-	l
2	0	l
1	-	l
	-	l
2	N	l
ï	u	l
1	_	l
ŝ		l
ļ	2	l
ļ	Ц	l
ł	E	
5	2	I
1	••	I

Amount in Rupees

ŝ

Dardiand	Cur	Current Year 2017-18	-18	Prev	Previous Year 2016-17	6-17
r al liculais	Plan	Non Plan	Total	Plan	Non Plan	Total
a) Provision for Bad and Doubtful Debts/Advances						
b) Irrecoverable Balances Written - off						
c) Grants/Subsidies to other institutions/organizations						
d) Others (specify)						
Total				1	4	4

Note:-

Other expenses shall be classified as writes - off, provisions, miscellaneous expenses, loss on sale of investments, loss of fixed assets and loss on sale of fixed assets etc and disclosed accordingly.

SCHEDULE 22: PRIOR PERIOD EXPÈNSES

•

Aunt in Rundoe

Ū.

	-	Current Year 17-18	80	Pre	Previous Year 16-17	-17
rarticulars	Plan	Non Plan	Total	Plan	Non Plan	Total
1 Establishment expenses	7 1					
2 Academic expenses	-					
3 Administrative expenses	,a					
4 Transportation expenses						
5 Repairs & Maintenance		1,153,734.00				
6 Other expenses	-					
Total	•	1,153,734.00	,	1		

Ĩ

### SCHEDULE 23: PLAN GENERAL EXPENSES

Particulars	CY 2017-18	CY 2016-17
Plan General Expenditure:	1	100000
Staff Development Programme	14712290.00	10607567.28
Stipend to Apprenticeship Trainees	997221.00	626711.00
Stipend to Long Term Trainees		
Building Maintenance (Plan)	13444278.00	5678615.00
Development Expenses	2609185.00	1890436.00
Development Expenses (Hindi Sahalkar)	1	
GSI Mapping Tools		
Membership Fees for Teaching Faculty		
Furniture Maintenance		7725.00
Periodicals	19800.00	969382.00
Printing & Stationery	267689.00	391026.29
Maintenance of Lab / Office Equipments	1262153.00	1035985.00
Research Fellowship		
Community Polytechnics		
Contingent Grant to Trainees		
TA & DA National Conferences		
Remuneration to Guest Lecturers	1321730.00	966800.00
Review Committee Meeting		
Consumbales for Lab	f l	
National Seminar		
National Symposium		
WIDDS		
Course Fees Receivable		
VNITTTR Edusat		
Web Charges		149338.00
IDDS		
Inter Sports Meet	1 1 1 L L L L L	
Workshop on NMEICT	1600.00	
TOTAL	34635946.00	22323585.57

### NATIONAL INSTITUTE OF TECHINCAL TEACHERS TRAINING AND RESEARCH TARAMANI, CHENNAI – 600 113

### SCHEDULE 24: Significant Accounting Policies

- 1. The financial statements of the institution (viz. Balance sheet and Income and Expenditure account) have been prepared in the new format prescribed by MHRD.
- 2. A Statement of all significant accounting policies adopted in the preparation and presentation of the Balance Sheet and Income and Expenditure Account are included in the Balance Sheet.
- This Institution is financed by the Government of India, Ministry of Human Resources Development, receives grants and compiles the three sets of accounts with proper schedules for NITTTR, OTC, Projects, General Provident Fund and NPS separately. Balance Sheet

Income and Expenditure Account Receipts and Payments Accounts

4. Depreciation

- Depreciation is provided on written down value method as per rates specified in the Income Tax Act 1961.
- 5. Provision for Pension, Gratuity and Leave encashment based on actual basis. However, provision of the same will be done on actuarial valuation from the year 2018-19.
- 6. The value of land is not known as the State Government has not assigned the land to the Institute.

### NATIONAL INSTITUTE OF TECHINCAL TEACHERS TRAINING AND RESEARCH TARAMANI, CHENNAI – 600 113

### SCHEDULE 25: Notes on Accounts

### 1. In respect of

1.1 Bank guarantees / LC given by / on behalf of the Institute Rs.2,00,000/-

2. Taxation

In view of there being no taxable Income under Income Tax Act 1961 no provision for Income Tax has been considered necessary.

The Institute is exempted from TDS against income of this Institute including Fees / Charges received from the parties. In this connection, relevant Section 10(23c)(iiiab) of IT Act 1961 is guoted below:

"Any University or other educational institution solely for educational purposes and not for purposes of profit and which is wholly or substantially financed by the Government is exempted from Income Tax".

- 3. Corresponding figures for the previous year have been regrouped / rearranged whenever necessary.
- 4. Schedules 1 to 25 are annexed to and form as Integral part of the Balance Sheet as at 31.03.2018 and Income and Expenditure.
- 5. NPS amount with interest has been uploaded and remitted in NSDL account. There are 14 Staff members under NPS and everyone is having PRAN.
- 6. Financial statements are prepared on cash basis.
- 7. The interest on deposits are accounted on cash basis.

### NATIONAL INSTITUTE OF TECHNICAL TEACHERS TRAINING AND RESEARCH Taramani, Chennai – 600 113

### FINAL UTILIZATION CERTIFICATE

### UTILIZATION CERTIFICATE FOR THE YEAR 2017-18 in respect of recurring / non-recurring GRANTS-IN-AID / SALARIES / CREATION OF CAPITAL ASSETS

1. Name of the Scheme - N.I.T.T.T.R., CHENNAI

2. Whether recurring or non-recurring grants- Both Recurring and Non-recurring

3. Grants position at the beginning of the Financial year

(i) Cash in Hand / Bank	-	Rs. 1713.87 lakh	
(ii) Unadjusted advances	14	Rs. 2.21 lakh	
entres and the second s			

(iii) Total - Rs. 1716.08 lakh

4. Details of grants received, expenditure incurred and closing balances:

			2			[Rupe	es in lakh]	
Unspent Balances of Grants received years [figures as at Sl. No. 3(iii)]	Interest Earned thereon	Interest deposited back to the Govern- ment	Grant receive	ed during t	he year	Total available funds (1+2- 3+4)	Expen- diture incurred	Closing Balances (5-6)
1	2	3		4		5	6	7
			Sanction No. (i)	Date (ii)	Amount (iii)			
1716.08	*	NIL	Enclosed in the	Annexure	3936.00	5652.08	3710.60	1941.48

\* Interest earned is for the entire funds of the Institute and the Interest earned in respect of the Grant-in-aid cannot be demarcated and hence not indicated

Component wise utilization of grants:

[Rupees in lakh]

Grant-in-aid	Grant-in-aid Creation	Grant-in-aid	Total
General	of Capital Assets	Salaries	
(OH-31)	(OH-35)	(OH-36)	
1083.53	1211.74	1415.33	3710.60

Details of grants position at the end of the year

(i)	Cash in Hand / Bank	1200	Rs.19	95.31 lakh
(ii)	Unadjusted Advances	÷.	Rs.	3.18 lakh
(iii)	Total	-	Rs.19	98.49 lakh

(Cash in Hand / Bank includes Grants receivable - Rs.1356.50 lakh)

Certified that I have satisfied myself that the conditions on which grants were sanctioned have been duly fulfilled/ are being fulfilled and that I have exercised following checks to see that the money has been actually utilized for the purpose for which it was sanctioned:

- (i) The main accounts and other subsidiary accounts and registers (including assets registers) are maintained as prescribed in the relevant Act/ Rules/ Standing instructions (mention the Act/ Rules) and have been duly audited by designated auditors. The figures depicted above tally with the audited figures mentioned in financial statements/accounts.
- (ii) There exist internal controls for safeguarding public funds/ assets, watching outcomes and achievements of physical targets against the financial inputs, ensuring quality in asset creation etc. & the periodic evaluation of internal controls is exercised to ensure their effectiveness.
- (iii) To the best of our knowledge and belief, no transactions have been entered that are in violation of relevant Act/ Rules/ standing instructions and scheme guidelines.
- (iv) The responsibilities among the key functionaries for execution of the scheme have been assigned in clear terms and are not general in nature.
- (v) The benefits were extended to the intended beneficiaries and only such areas/districts were covered where the scheme was intended to operate.
- (vi) The expenditure on various components of the scheme was in the proportions authorized as per the scheme guidelines and terms and conditions of the grants-inaid.
- (vii) It has been ensured that the physical and financial performance under...... (name of the scheme) has been according to the requirements, as prescribed in the guidelines issued by Govt. of India and the performance/ targets achieved statement for the year to which the utilization of the fund resulted in outcomes given at Annexure – I duly enclosed.
- (viii) The utilization of the fund resulted in outcomes given at Annexure duly enclosed (to be formulated by the Ministry/ Department concerned as per their requirements/ specifications.)
- (ix) Details of various schemes executed by the agency through grants-in-aid received from the same Ministry or from other Ministries is enclosed at Annexure (to be formulated by the Ministry/ Department concerned as per their requirements/ specifications).

Date: Dec 18, 2018 Place: Chennai - 600113

> [Prof. Dr. SUDHINDRA NATH PANDA] DIRECTOR

### Annexure

Details of Grant-in-aid received during the year 2017-18

			[]	Rupees in Lakl
GiA released	OH 31 General	OH 35 Capital Assets	OH 36 Salaries	Total
Till Dec 2017	582.00	787.50	900.00	2269.50
Feb & Mar 2018	( <del>7</del> .)		310.00	310.00
March 2018 (03.04.2018)	394.00	712.50	250.00	1356.50
_	976.00	1500.00	1460.00	3936.00

### OH 31 - GENERAL

SI. No	Lr. No. and Date		Install ment	Batch	Amount (Rs.)
1	Lr.No.6-3/2017 TS.IV dt. 19.06.2017	Gen (1/3)	1		1,50,35,000
2	Lr.No.6-3/2017 TS.IV dt. 19.06.2017	SC (2/3)	1		29,10,000
3	Lr.No.6-3/2017 TS.IV dt. 19.06.2017	ST (3/3)	1		14,55,000
4	Lr.No.6-3/2017 TS.IV dt. 27.07.2017	Gen (1/3)		1 <sup>st</sup>	59,21,667
5	Lr.No.6-3/2017 TS.IV dt. 27.07.2017	SC (2/3)		1 <sup>st</sup>	4,30,000
6	Lr.No.6-3/2017 TS.IV dt. 27.07.2017	ST (3/3)		1 <sup>st</sup>	1,15,000
7	Lr.No.6-3/2017 TS.IV dt. 17.08.2017	Gen (1/3)	11	2 <sup>nd</sup>	59,21,667
8	Lr.No.6-3/2017 TS.IV dt. 17.08.2017	SC (2/3)		2 <sup>nd</sup>	4,30,000
9	Lr.No.6-3/2017 TS.IV dt. 17.08.2017	ST (3/3)		2 <sup>nd</sup>	1,15,000
10	Lr.No.6-3/2017 TS.IV dt. 04.09.2017	Gen (1/3)	11	3 <sup>rd</sup>	59,21,666
11	Lr.No.6-3/2017 TS.IV dt. 04.09.2017	SC (2/3)	11	3 <sup>rd</sup>	4,30,000
12	Lr.No.6-3/2017 TS.IV dt. 04.09.2017	ST (3/3)	11	3 <sup>rd</sup>	1,15,000
13	Lr.No.6-3/2017 TS.IV dt. 27.10.2017	Gen	III	1 <sup>st</sup>	64,66,667
14	Lr.No.6-3/2017 TS.IV dt. 02.11.2017	Gen	III	2 <sup>nd</sup>	64,66,667
15	Lr.No.6-3/2017 TS.IV dt. 06.12.2017	Gen	III	3 <sup>rd</sup>	64,66,666
					5,82,00,000
16	Lr.No.6-3/2017 TS.IV dt. 28.03.2018	Gen	V	1st	1,94,00,000
17	Lr.No.5-1/2018.TS-IV dt.30.03.2018	Gen	Splm	4 <sup>th</sup>	1,84,62,000
18	Lr.No.5-1/2018.TS-IV dt.30.03.2018	SC	Splm	4 <sup>th</sup>	10,79,000
19	Lr.No.5-1/2018.TS-IV dt.30.03.2018	ST	Splm	4 <sup>th</sup>	4,59,000
					9,76,00,000

**OH 35 - CAPITAL ASSETS** 

		Install ment	Batch	Amount (Rs.)
Lr.No.6-3/2017 TS.IV dt. 27.07.2017	Gen (1/3)	II	1 <sup>st</sup>	60,66,667
Lr.No.6-3/2017 TS.IV dt. 27.07.2017	SC (2/3)	II	1 <sup>st</sup>	18,66,666
Lr.No.6-3/2017 TS.IV dt. 27.07.2017	ST (3/3)		1 <sup>st</sup>	8,00,000
Lr.No.6-3/2017 TS.IV dt. 17.08.2017	Gen (1/3)	II	2 <sup>nd</sup>	60,66,667
Lr.No.6-3/2017 TS.IV dt. 17.08.2017	SC (2/3)		2 <sup>nd</sup>	18,66,667
Lr.No.6-3/2017 TS.IV dt. 17.08.2017	ST (3/3)	ll	2 <sup>nd</sup>	8,00,000
Lr.No.6-3/2017 TS.IV dt. 04.09.2017	Gen (1/3)		3 <sup>rd</sup>	60,66,666
Lr.No.6-3/2017 TS.IV dt. 04.09.2017	SC (2/3)	II	3 <sup>rd</sup>	18,66,667
Lr.No.6-3/2017 TS.IV dt. 04.09.2017	ST (3/3)	11	3 <sup>rd</sup>	8,00,000
Lr.No.6-3/2017 TS.IV dt. 27.10.2017	Gen	III	1 <sup>st</sup>	1,75,16,667
Lr.No.6-3/2017 TS.IV dt. 02.11.2017	Gen	111	2 <sup>nd</sup>	1,75,16,667
Lr.No.6-3/2017 TS.IV dt. 06.12.2017	Gen	III	3 <sup>rd</sup>	1,75,16,666
				7,87,50,000
Lr.No.6-3/2017 TS.IV dt. 28.03.2018	Gen	V	1st	2,62,50,000
Lr.No.5-1/2018.TS-IV dt.30.03.2018	Gen	Splm	4 <sup>th</sup>	4,16,25,000
Lr.No.5-1/2018.TS-IV dt.30.03.2018	SC	Splm	4 <sup>th</sup>	22,50,000
Lr.No.5-1/2018.TS-IV dt.30.03.2018	ST	Splm	4 <sup>th</sup>	11,25,000
	Lr.No.6-3/2017 TS.IV dt. 27.07.2017 Lr.No.6-3/2017 TS.IV dt. 17.08.2017 Lr.No.6-3/2017 TS.IV dt. 17.08.2017 Lr.No.6-3/2017 TS.IV dt. 17.08.2017 Lr.No.6-3/2017 TS.IV dt. 04.09.2017 Lr.No.6-3/2017 TS.IV dt. 04.09.2017 Lr.No.6-3/2017 TS.IV dt. 04.09.2017 Lr.No.6-3/2017 TS.IV dt. 04.09.2017 Lr.No.6-3/2017 TS.IV dt. 02.11.2017 Lr.No.6-3/2017 TS.IV dt. 02.11.2017 Lr.No.6-3/2017 TS.IV dt. 06.12.2017 Lr.No.6-3/2017 TS.IV dt. 28.03.2018 Lr.No.5-1/2018.TS-IV dt.30.03.2018	Lr.No.6-3/2017 TS.IV dt. 27.07.2017         ST (3/3)           Lr.No.6-3/2017 TS.IV dt. 17.08.2017         Gen (1/3)           Lr.No.6-3/2017 TS.IV dt. 17.08.2017         SC (2/3)           Lr.No.6-3/2017 TS.IV dt. 17.08.2017         SC (2/3)           Lr.No.6-3/2017 TS.IV dt. 17.08.2017         SC (2/3)           Lr.No.6-3/2017 TS.IV dt. 04.09.2017         SC (2/3)           Lr.No.6-3/2017 TS.IV dt. 04.09.2017         Gen (1/3)           Lr.No.6-3/2017 TS.IV dt. 04.09.2017         SC (2/3)           Lr.No.6-3/2017 TS.IV dt. 04.09.2017         SC (2/3)           Lr.No.6-3/2017 TS.IV dt. 04.09.2017         SC (3/3)           Lr.No.6-3/2017 TS.IV dt. 04.09.2017         Gen           Lr.No.6-3/2017 TS.IV dt. 02.11.2017         Gen           Lr.No.6-3/2017 TS.IV dt. 06.12.2017         Gen           Lr.No.6-3/2017 TS.IV dt. 28.03.2018         Gen           Lr.No.5-1/2018.TS-IV dt.30.03.2018         Gen           Lr.No.5-1/2018.TS-IV dt.30.03.2018         SC	Lr.No.6-3/2017 TS.IV dt. 27.07.2017       ST (3/3)       II         Lr.No.6-3/2017 TS.IV dt. 17.08.2017       Gen (1/3)       II         Lr.No.6-3/2017 TS.IV dt. 17.08.2017       SC (2/3)       II         Lr.No.6-3/2017 TS.IV dt. 17.08.2017       SC (2/3)       II         Lr.No.6-3/2017 TS.IV dt. 17.08.2017       SC (2/3)       II         Lr.No.6-3/2017 TS.IV dt. 04.09.2017       SC (2/3)       II         Lr.No.6-3/2017 TS.IV dt. 04.09.2017       Gen (1/3)       II         Lr.No.6-3/2017 TS.IV dt. 04.09.2017       SC (2/3)       II         Lr.No.6-3/2017 TS.IV dt. 04.09.2017       SC (2/3)       II         Lr.No.6-3/2017 TS.IV dt. 04.09.2017       SC (2/3)       II         Lr.No.6-3/2017 TS.IV dt. 04.09.2017       Gen       III         Lr.No.6-3/2017 TS.IV dt. 02.11.2017       Gen       III         Lr.No.6-3/2017 TS.IV dt. 06.12.2017       Gen       III         Lr.No.6-3/2017 TS.IV dt. 28.03.2018       Gen       V         Lr.No.5-1/2018.TS-IV dt.30.03.2018       Gen       Splm         Lr.No.5-1/2018.TS-IV dt.30.03.2018       SC       Splm	Lr.No.6-3/2017 TS.IV dt. 27.07.2017       ST (3/3)       II       1 <sup>st</sup> Lr.No.6-3/2017 TS.IV dt. 17.08.2017       Gen (1/3)       II       2 <sup>nd</sup> Lr.No.6-3/2017 TS.IV dt. 17.08.2017       SC (2/3)       II       2 <sup>nd</sup> Lr.No.6-3/2017 TS.IV dt. 17.08.2017       SC (2/3)       II       2 <sup>nd</sup> Lr.No.6-3/2017 TS.IV dt. 17.08.2017       ST (3/3)       II       2 <sup>nd</sup> Lr.No.6-3/2017 TS.IV dt. 17.08.2017       ST (3/3)       II       2 <sup>nd</sup> Lr.No.6-3/2017 TS.IV dt. 04.09.2017       Gen (1/3)       II       3 <sup>rd</sup> Lr.No.6-3/2017 TS.IV dt. 04.09.2017       SC (2/3)       II       3 <sup>rd</sup> Lr.No.6-3/2017 TS.IV dt. 04.09.2017       ST (3/3)       II       3 <sup>rd</sup> Lr.No.6-3/2017 TS.IV dt. 02.11.2017       Gen       III       1 <sup>st</sup> Lr.No.6-3/2017 TS.IV dt. 06.12.2017       Gen       III       2 <sup>nd</sup> Lr.No.6-3/2017 TS.IV dt. 06.12.2017       Gen       III       3 <sup>rd</sup> Lr.No.6-3/2017 TS.IV dt. 06.12.2017       Gen       III       3 <sup>rd</sup> Lr.No.6-3/2017 TS.IV dt. 28.03.2018       Gen       V       1 <sup>st</sup> Lr.No.5-1/2018.TS-IV dt.30.03.2018       Gen       Splm       4 <sup>th</sup>

15,00,00,000

ОН	36 - 5	ALAR	IES

	Amount (Rs.)	Batch	Install ment		Lr. No. and Date	SI. No
	68,33,333	1 st	11	Gen (1/3)	Lr.No.6-3/2017 TS.IV dt. 27.07.2017	1
	21,66,667	1 st	11	SC (2/3)	Lr.No.6-3/2017 TS.IV dt. 27.07.2017	2
	10,00,000	1 st	1	ST (3/3)	Lr.No.6-3/2017 TS.IV dt. 27.07.2017	3
	68,33,333	2 <sup>nd</sup>	11	Gen (1/3)	Lr.No.6-3/2017 TS.IV dt. 17.08.2017	4
	21,66,666	2 <sup>nd</sup>		SC (2/3)	Lr.No.6-3/2017 TS.IV dt. 17.08.2017	5
	10,00,000	2 <sup>nd</sup>		ST (3/3)	Lr.No.6-3/2017 TS.IV dt. 17.08.2017	6
(*), (*.J.9))	68,33,334	3 <sup>rd</sup>	····	Gen (1/3)	Lr.No.6-3/2017 TS.IV dt. 04.09.2017	7
	21,66,667	3rd		SC (2/3)	Lr.No.6-3/2017 TS.IV dt. 04.09.2017	8
	10,00,000	3rd	11	ST (3/3)	Lr.No.6-3/2017 TS.IV dt. 04.09.2017	9
	2,00,00,000	3 <sup>rd</sup>		Gen	Lr.No.6-3/2017 TS.IV dt. 29.09.2017	10
	1,33,33,334	1 st	Ш.	Gen	Lr.No.6-3/2017 TS.IV dt. 27.10.2017	11
	1,33,33,333	2nd	111	Gen	Lr.No.6-3/2017 TS.IV dt. 02.11.2017	12
	1,33,33,333	3rd	····	Gen	Lr.No.6-3/2017 TS.IV dt. 06.12.2017	13
	9,00,00,000		1 H			
	3,00,00,000	1 <sup>st</sup>	IV	Gen	Lr.No.6-3/2017 TS.IV dt. 13.02.2018	14
	9,25,000	2 <sup>nd</sup>	Splm		Lr.No.5-2/2018 TS.IV dt. 08.03.2018	15
	50,000	2 <sup>nd</sup>	Splm		Lr.No.5-2/2018 TS.IV dt. 08.03.2018	16
	25,000	2 <sup>nd</sup>	Splm		Lr.No.5-2/2018 TS.IV dt. 08.03.2018	17
	2,31,35,000	4 <sup>th</sup>	Splm	Gen	Lr.No.5-1/2018.TS-IV dt.30.03.2018	18
	12,28,000	4 <sup>th</sup>	Splm	SC	Lr.No.5-1/2018.TS-IV dt.30.03.2018	19
	6,37,000	4 <sup>th</sup>	Splm	ST	Lr.No.5-1/2018.TS-IV dt.30.03.2018	20
	14,60,00,000					

### NATIONAL INSTITUTE OF TECHINCAL TEACHERS TRAINING AND RESEARCH TARAMANI, CHENNAI – 600 113

### **RECEIPTS AND PAYMENTS ACCOUNT**

NATIONAL INSTITUTE OF TECHNICAL TEACHERS TRAINING AND RESEARCH, TARAMANI, CHENNAI - 600 113

0
ñ
N
-
2
1
E.
4
2
-
7
1
$\underline{O}$
Z
≤
$\leq$
1
ш
I
F
N
ō
Ĕ
-
2
5
õ
õ
Õ
Ā
in
Ě
Z
ш
≥
>
4
Ω.
Z
RECEIPTS AND PAYMENTS ACCOUNT FOR THE FINANCIAL YEAR 2017-18
S
F
0
ш
O
ш
2

RECEIPTS	Current Year 2017-18	Previous Year 2016-17	PAYMENTS	Current Year 2017-18	Previous Year 2016-17
I. Opening Balances			I. Expenses		
a) cash balances b) Bank Balance	00.000,000	403,100,00	a) Establishinent Expenses b) Academic Expenses	140,230,321.00	101,030,120.00
i) In Current Amounts			c) Administrative Expenses	8,349,456.46	6,981,004.39
ii) In Deposit Accounts			d) Transportation Expenses	225,573.00	160,620.00
iii) Savings Accounts	248,253,119.46	126,866,252.58	e) Repairs & Maintenance	2,849,694.00	1,727,515.00
II. Grants Received			II Davments against Farmarked/Endowment Funds		
a) From Government of India					
1					
for Revenue Expenditure	179,200,000.00	180,100,000.00			
for Capital Expenditure	78,750,000.00	82,500,000.00			
c) From other sources - Grants Recivable 2014-15	-1	1			
(Grants for capital & revenue exp/ to be shown separately, if					
III. Academic Receipts	1,026,926.46	542,000.00	III. Payments against Sponsored Projects/Schemes	85,526.00	2,235,771.00
IV. Receipts against Earmarked/Endowment Funds/Corpus fund	1,190,000.00		IV.Payments against Sponsored Fellowships/Scholarships IDDS Payments	187,200.00	
V. Receipts against Sponsored Projects/ Schemes			V. Investments and Deposits made		
a) IDDS	1,200,000.00	1,860,000.00	a) Out of Earmarked/Endowments funds		
b) CPSC		336,965.00	b) Out of own funds (Investments - Others)		
c) AICTE UKIERI WORKSHIP	213,298.00	557,608.00			
d) NIWE PROGRAMME		135,000.00			
e) SWAYAM	1,550,409.00	49,500,000.00			
<li>f) SP02 IM ID COURSE</li>	123,000.00				
G) TNSCB PROG	2,524,900.00				
H) TRAINING PROG BHUTAN	2.000.000.00				

VI. Receipts against sponsored Fellowships/ Scholarship			VI. Term Deposits with Scheduled Banks		
VII. Income on Investments from			VII. Expenditure on Fixed Assets and Capital Works - in - Progress		
a)Earmarked/Endowment funds			a) Fixed Assets : Capital Expenditure	10,853,268.00	14,267,355.00
b) Other investments SDR Interest	1,504,421.00	2,858,668.00	VIII. Plan General Expenditure	23,333,709.00	16,926,284.57
VIII. Interest received on			VIII. Other Payments including statutory payments		
a) Bank Deposits			Outstanding Expenses, TDS & Service Tax etc.,	7,437,839.00	6.325.653.00
b) Loans and Advances			IDDS Corpus fund Contribution	149.772.00	376,000.00
c) Savings Bank Accounts		1,172.00	-		
IX. Sundry Creditors	717,205.00		IX. Refunds of Grants		
X. Term Deposits with Scheduled Banks encashed			X. Deposits and Advances	8,920,432.30	567,282.00
			Deposits with CPWD	105,576,119.00	45,266,737.00
			Deposits Refund	15,000.00	402,570.00
XI. Other income (including Prior Period Income)			XI. Other Payments/Liabilities		
<ul> <li>Duties and Taxes TDS, Service Tax etc</li> </ul>	21,943.00	863,568.00	i} Sundry Creditors	41,142,591.00	29.683.937.00
ii) sale of Books and CDs	101,832.00	185,000.00	ii) Duties and Taxes	23.031.890.00	12.543.118.00
XII. Deposits and Advances			iii) Others: OTC Payments	13.976.059.00	29.464.550.00
i) Other ; Refund	458,565.00	32,900,797.00	XII. Closing balances		
ii) Other Deposits	967,500.00	371,990.00	a) Cash in hand	71,447.00	558,300.00
			b) Bank balances		
iii) Other Receipts:			In Current Accounts		
OTC	5,537,729.00		In Savings Accounts	143,634,312.49	219,030,069.46
			In Deposit Accounts		
XIII. Misc Receipts including Statutory Receipts	3,222,985.33	126,932.00			
XIV. Any Other Receipts	956,676.00	7,372,433.84			
TOTAL	530,078,809.25	487,547,486.42	TOTAL	530.078.809.25	487.547.486.42

Ģ

.

### NATIONAL INSTITUTE OF TECHINCAL TEACHERS TRAINING AND RESEARCH TARAMANI, CHENNAI – 600 113

### **GPF ACCOUNT**

NATIONAL INSTITUTE OF TECHNICAL TEACHERS TRAINING AND RESEARCH, TARAMANI, CHENNAI - 600113

### PROVIDENT FUND ACCOUNT

4

### **BALANCE SHEET AS AT MARCH 31, 2018**

Liabilities		2017-18	2016-17	Assets	2017-18	2016-17
GPF				Investment Int.		
Opening Balance Less: Subscription for March 2017	35,997,222.76			accrued as on 31/03/18 Subscription Due for March 2016.	2,121,123.00	2,018,681.00
Add: Subscriptions in the year Add: Sub for March 2018	9.331 783 00			GPF IIC due to CDF	6,816.00	6,816.00
Add: Interest Credited Less: Advance/withdrawal\Part Final	2,086,801.00	47,415,806.76 14.527.507.00	45,637,899.76 9.640.677.00			
Closing Balance <u>GPF</u> Inclaimed Balance		32,888,299.76	35,9	Temporary Advance	4,165,810.30	4,165,810.30
Employers Contribution		(231,862.00)	3	(231,862.00) from Income Tax Department.		
Opening Balance Less: Sub. for March 2017		3,286.45	3,286.45	3,286.45 Cash at Bank : IOB	1,489,337.51	471,700.41
Add: Subscriptions in the year Add: Sub for March 2018				Fixed Deposit	32,049,110.00	37,149,110.00
Add: Interest Credited Less: Advance/withdrawal/Part Final						
NPS Contra		1,469,721.00	1,469,721.00			
Closing Balance						

																				43.812.117.71
																				39,832,196.81
																		6,562,579,50		43,812,117.71
													1					5,691,581.60		39.832.196.81 43
																	6,562,579.50	870,997.90		
University Contribution (CPF)	Opening Balance	Less: Contribution for March 2017	Add: Subscriptions in the year	Add: Contribution for March 2018	Add: Interest Credited	Less: Advance/withdrawal	Closing Balance	NES Tiar-II Account	Onening Balance	Less: Sub. for March 2017	Add: Subscriptions in the year	Add: Sub for March 2018	Add: Interest Credited	Less: Advance/withdrawal	Closing Balance	Interest Reserve	Opening Balance	Less: Excess of expendilture over Income	Closing Balance	Total

PROVIDENT FUND ACCOUNT

## INCOME AND EXPENDITURE ACCOUNT FOR THE YEAR ENDED 31.03.2018

Amount in Rupees

4,105,487.90 3,182,673.00	4,105,487.90	Total	3,182,673.00	4,105,487.90	Total
	870,997.90	Excess of Expenditure over Income	925,975.00	5.90	Bank charges Excess of Income over Expenditure
			153,893.00	2,018,681.00	Accrued Interest for ZU16-17 Interest on subscription
		Less Interest accured for March 10		0 010 001 00	NF31181-11 Account
		obtained			University Contribution (CPF)
		Add: Tax recovered on interest - Refund to be	Ī		CPF Account
2,018,681.00	2,121,123.00	2,102,805.00 Add; Interest accrued on 03/18	2,102,805.00	2,086,801.00	GPF Account
238,350.00	29,162.00	SB Interest			
925,642.00	1,084,205.00	Interest earned on Investment			Interest Credited to:
2016-17	2017-18	Income	2016-17	2017-18	Expenditure

-4

E
4
R
X
ö
ACCOUN
FUND
5
L
-
ENT
ш
$\underline{\mathbf{O}}$
>
0
R
0

# RECEIPTS AND PAYMENTS ACCOUNTS FOR THE FINANCIAL YEAR 2017-18

2016-17	0 9,640,677.00 153,893.00 00	0 37,149,110.00	471,700.41	1 47 415 380 41
2017-18	14,527,507.00 5.90	32,049,110.00	1,489,337.51	48 065 960 41
Payments	GPFAdv./Withdrawal/Part Final Interest on Subscription Bank charges	Investment during the year <u>Closing Balance:-</u> SBI, Branch- 1 FD	IOB	Total
2016-17	38,240,237.41	8,011,151.00	710,114.00 215,528.00 238,350.00	47.415.380.41
2017-18	37,620,810.41	9,331,783.00	1,113,367.00	48.065.960.41
	2,804,732.00 2,620,393.00 31,723,985.00 471,700.41		632,691.00 451,514.00 29,162.00	
Receipts	Opening Balance IOB FIXED DEPOSIT: IOB SPECIAL DEPOSIT SBI SPECIAL DEPOSIT IOB FIXED DEPOSIT IOB PF SBI, Branch-1 SBI, Branch-1	GPF Subscription CPF Subscription CPF University Contribution	NPSTIEF-II Account PF FD INTEREST SPECIAL DEPOSIT INTEREST SB NORMAL INTEREST	Total

### NATIONAL INSTITUTE OF TECHINCAL TEACHERS TRAINING AND RESEARCH TARAMANI, CHENNAI – 600 113

### NPS ACCOUNT

NPS TIER-I ACCOUNT

## BALANCE SHEET AS AT MARCH 31, 2018

÷)

.

Liabilities	2017-18	2016-17	Assets	2017-18	2016-17
NPS Tier-I Account			NPS Tier -I Account		
Opening Balance	1,521,555.00	1,517,175.00	1,517,175.00 Subscription and Contribution due for 3/18		
Less: NSDL Remit	2,745,328.00	2,799,264.00			
	(1,223,773.00)	(1,282,089.00)			
Add: Sub + U Contribution	3,570,625.00	2,799,264.00			
	2,346,852.00	1,517,175.00	GPF Contra	1,469,721.00	1,469,721.00
Add: Interest Credited			Balance at Bank	891,375.00	51,834.00
Less: Transferred to NSDL Add: Sub+UC for 3/2016					
Excess of Income over Expenditure Balance as on 01.04.2017 Add: During the year	14,244.00	4,380.00			
Total	2,361,096.00	1,521,555.00	Total	2.361.096.00	1.521.555.00

NPS TIER-I ACCOUNT

X

## INCOME AND EXPENDITURE ACCOUNT FOR THE YEAR ENDED 31.03.2018

÷.

Amount in Rupees

Expenditure	2017-18 2016-17	2016-17	Income	2017-18	2016-17
excess of Income over Expenditure	14,244.00	4,380.00	Normal Interest	14,244.00	4,380.00
Total	14,244.00	4,380.00	Total	14,244.00	4,380.00

NPS TIER- I ACCOUNT

3

RECEIPTS AND PAYMENTS ACCOUNT FOR THE FINANCIAL YEAR 2017-18

Ŷ

Receipts	2017-18	2016-17	Payments	2017-18	2016-17
Opening Balance as on 1/04/2017 NPS Tier-I Account	51,834.00	47,454.00	47,454.00 Investment Withdrawal / Refund to NSDL	2,745,328.00	2,799,264.00
Own Subscription University Contribution	1,959,081.00 1,611,544.00	1,399,632.00 1,399,632.00			
Interest on Saving Bank A/C	14,244.00	4,380.00	01108		
			Closing Balance	891,375.00	51,834.00
TOTAL	3,636,703.00	2,851,098.00	TOTAL		2.851.098.00

### NATIONAL INSTITUTE OF TECHINCAL TEACHERS TRAINING AND RESEARCH TARAMANI, CHENNAI – 600 113

### OVERSEAS TRAINING COURSE ACCOUNT

.

Overseas Training Course (OTC) Balance Sheet as at 31.03.2018 Amount in Rupees

Previous Year         ASSETS         Current Year           2016-17         2016-17         SO16-17         Current Year           2016-17         62,997,320.00         DEPOSITS:         2017-18           15,350,581.00         SDR         1,340,037.00           78,347,901.00         SDR         1,340,037.00           78,347,901.00         LOANS & ADVANCES         1,340,037.00           78,347,901.00         SDR         1,340,037.00           78,347,901.00         Ruporary Advances         1,340,037.00           78,347,901.00         SDR         1,340,037.00           78,347,901.00         SDR         1,340,037.00           78,347,901.00         Ruporary Advances         1,340,037.00           78,347,901.00         SDR         1,340,037.00           78,347,901.00         Remporary Advances         1,340,037.00           78,347,901.00         Rowespout FD         2,919,985.00           Auto Sweepout FD         2,919,985.00         2,919,985.00           Auto Sweepout FD         2,919,985.00         2,919,985.00           Closing Balance         Cash in Hand         25,000.000           Cash in Hand         25,000.000         36,601,721.00           Axis Bank         36,601,721.00	78,348,424.00	107,084,734.00	TOTAL	78,348,424.00	107,084,734.00	TOTAL
Previous Year         ASSETS         Current Year         Pr           2016-17         2016-17         2017-18         Pr           62,997,320.00         DEPOSITS:         2017-18         6           15,350,581.00         SDR         6         1,340,037.00           78,347,901.00         LOANS & ADVANCES         1,340,037.00         6           78,347,901.00         LOANS & ADVANCES         1,340,037.00         7.00           78,347,901.00         Loans & Advances         1,684,485.00         7.00           6         Accured Interest         1,684,485.00         7.9919,985.00           7000,000,000,000,000,000,000         23,000,000,000         2.919,985.00	1,382,841.00 5,604,984.00	25,000.00 41,513,506.00 36,601,721.00	Closing Balance Cash in Hand Canara Bank Axis Bank			
Previous Year         ASSETS         Current Year         Pr           2016-17         2016-17         2017-18         Pr           2016-17         62,997,320.00         DEPOSITS:         2017-18         6           15,350,581.00         SDR         6         1,340,037.00         6           78,347,901.00         LOANS & ADVANCES         1,340,037.00         6           78,347,901.00         LOANS & ADVANCES         1,340,037.00         6           78,01.00         Nemporary Advances         1,684,485.00         6           78,01.00         Accured Interest         1,684,485.00         6		23,000,000.00	Auto Sweepout FD			
Previous Year         ASSETS         Current Year         Pr           2016-17         ASSETS         2017-18         Pr           62,997,320.00         DEPOSITS:         2017-18         6           15,350,581.00         SDR         6         78,347,901.00         LOANS & ADVANCES         1,340,037.00           78,347,901.00         Temporary Advances         1,340,037.00         6           723.00         Accured Interest         1,684,485.00         6	2,919,985.00	2,919,985.00	NITTTR Contribution			
Previous Year         ASSETS         Current Year         Pr           2016-17         2016-17         2017-18         Pr           62,997,320.00         DEPOSITS:         2017-18         6           15,350,581.00         SDR         6         6           78,347,901.00         LOANS & ADVANCES         1,340,037.00         6	2,356,254.00	1,684,485.00	Accured Interest		120,771.00	Sundry Creditors
Previous Year         ASSETS         Current Year         F           2016-17         2016-17         2017-18         2017-18           62,997,320.00         DEPOSITS:         2017-18         15,350,581.00           78,347,901.00         LOANS & ADVANCES         2017-18	2,884,360.00	1,340,037.00	Temporary Advances	523.00	1,844.00	Duties and Taxes
Previous Year         ASSETS         Current Year         F           2016-17         2016-17         2017-18         2017-18           62,997,320.00         DEPOSITS:         2017-18         15,350,581.00			LOANS & ADVANCES	78,347,901.00	106,962,119.00	
Previous Year         ASSETS         Current Year           2016-17         2017-18         2017-18           62,997,320.00         DEPOSITS:         2017-18	63,200,000.00		SDR	15,350,581.00	28,614,218.00	Add: Excess
2016-17 ASSETS Current Year 2016-17 2017-18			DEPOSITS:	62,997,320.00	78,347,901.00	CAPITAL FUND:
	Previous Year 2016-17	Current Year 2017-18	ASSETS	Previous Year 2016-17	Current Year 2017-18	LIABILITIES

i

Overseas Training Course (OTC) Income & Expenditure Account for the year ended 31.03.2018

32685405.00	48196750.00	Total	32685405.00	48196750.00	Total
			15350581.00	28614218.00	Excess of Income over Expenditure
					Travelling & Conveyance
				564270.00	Book allowance
					SDEM Batch
				352495.00	Project Allowance
				65.00	Bank charges
				2356254.00	Accrued Interest for 2016-17
			7785750.00		Guest House Expenses Room Rent
				485425.00	Misc Expenditure
			4651941.00	5243149.00	LIVING allowance
2,356,254.00	1,684,485.00	Accured Interest			Sundry Creditors
1056101.00 50000.00	1367803.00 485425.00	Interest Bank Misc Receipts	4897133.00	10580874.00	OIC Expenses
29223050.00	44659037.00	Project Receipts			Books & Periodicals
2016-17	2017-18	INCOME	2016-17	2017-18	EXPENDITURE

١

Overseas Training Course (OTC) Receipts & Payments Account for the Financial Year 2017-18

2016-17	00	48	2		00.00	5.00	7785750.00		00.0		4138284	0.00	00 00107063 00
2017-18	7867.00	788713.00	1340037.00	9662202.00	564270.00 352495.00	485425.00	5243149 00	99	23000000.00	36601721 00	41513506.00	25000.00	110E011E0 00
PAYMENTS	Duties & Taxes	Sundry Creditors	Temporary Advance	OTC Expenses	Travelling & Conveyance Book Allowance Project Allowance	Misc Expenses CDIMD XXXII Room Rent	Guest House Expenses	Bank Charges	FD: Auto Sweepout	CLOSING BALANCE	CANARA BANK	Cash	Tatal
2016-17		36580689.00	23498123.00	00.0		29223050.00 223319.00	562662.00 270120.00	50000.00					00407062 00
2017-18		28804984.00	41382841.00	2884360.00		44659037.00 295048.00	261465.00 811290.00	485425.00					110584450 00
RECEIPTS	OPENING BALANCE:	AXIS BANK	CANARA BANK	Cash		OTC Project Receipts SB Interest AXIS	SB Interest Canara Bank SDR Interest AXIS	Misc Receipts					Total

### NATIONAL INSTITUTE OF TECHINCAL TEACHERS TRAINING AND RESEARCH TARAMANI, CHENNAI – 600 113

### **PROJECT ACCOUNT**

PROJECT ACCOUNT Balance Sheet as at 31.03.2018

ł

ŝ

	2016-17		566792 891147	1723086.00	23086.00	1723086.00 6362000.00 98956.57 75000.00
	2017-18			7400.00		
	ASSETS		40/CEM/RAY/TVL/SMOH/2011-12 5 41/CEM/RAY/TRY/SMOH/2011-12 8 67/DST-JSPS-CEM 22 70/TNPW/D/WD7G/CIVIL/SNP			FFD Deposit LC Projector Temporary Advance
The second second	2016-17	-1835741.00		304711.00 395006.00 713358.00	304/11.00 395006.00 713358.00	
	-18	-1728753.00			10041519.00	10041519.00
1.00	2017-18	-1835741.00 106988.00	999032.00 2411197.00 4825819.00	304711.00 395006.00 707010.00		
	LIABILITIES	Project Fund: Opening Add: Excess of Income over Expenditure	PROJECT WIP FY 2009-10 FY 2010-11 FY 2011-12	FY 2012-13 FY 2013-14 FY 2014-15	FY 2012-13 FY 2013-14 FY 2013-14 FY 2014-15 FY 2017-18 66/TNSCB/VOL-MANALI/SNP 67A/UBA/HHVS/SNP 68/TNSCB/VC-PERU/CEM/SNP	FY 2012-13 FY 2013-14 FY 2013-14 FY 2014-15 FY 2017-18 66/TNSCB/VOL-MANALI/SNP 66/TNSCB/VOL-MANALI/SNP 68/TNSCB/VC-PERU/CEM/SNP Duties and Taxes

PROJECT ACCOUNT Income & Expenditure Account for the year ended 31.03.2018

i

	01 1100	11 0100	LICOL		
JII UKE	201/-18	2016-17	INCOME	2017-18	2016-17
	47172.00	2251353.00	Project Income		
			SDR Interest	154160.00	154160.00
Excess of Income Over expenditure	106988.00		Excess of Expenditure Over Income		2251353.00
Total	154160.00	2251353.00	Total	154160.00	2405513.00

### PROJECT ACCOUNT Receipts & Payments Account for the Financial Year 2017-18

2016-17		2,251,353.00			39,000.00 6,320,674.00	8,611,027.00
2017-18		47,172.00 391,856.00	6,362,000.00	75,000.00 98,956.57	27,043.00 30,911.43	
PAYMENTS		Duties and Taxes Project Expenses	FFD Deposit	Temporary Advance LC Projector	CLOSING BALANCE: Cash in Hand Cash at Bank	Total
2016-17	8,572,027.00 39,000.00					8,611,027.00
2017-18	6,320,674.00 39,000.00		519,105.00	154,160.00		7,032,939.00
RECEIPTS	OPENING BALANCE: Cash at Bank Cash in Hand		Project Income	SDR Interest		Total

### NATIONAL INSTITUTE OF TECHINCAL TEACHERS TRAINING AND RESEARCH TARAMANI, CHENNAI – 600 113

### **CORPUS FUND ACCOUNT**

### CORPUS FUND ACCOUNT -Balance Sheet as at 31.03.2018

.

				Amo	Amount in Rupees
LIABILITIES	2017-18	2016-17	ASSETS	2017-18	2016-17
CAPITAL FUND	2293817.00	1771571			
Add: Excess of Income over income	260602.00	522246.00	522246.00 NITTTR Transfer	1190000.00	
			Cash at Bank	1364419.00	2293817.00
	2554419.00	2293817.00		2554419 00	2293817 00

â

### CORPUS FUND ACCOUNT Income & Expenditure Account for the year ended 31.03.2018

2016-17	52246.00	52246.00
2017-18	260602.00	260602.00
EXPENDITURE	Excess of Income over expenditure	Total
2016-17	159200.00 204800.00 76993.00 81,253.00	522246.00
2017-18	72000.00 115200.00 73402.00	260602.00
INCOME	IDDS Corpus fund 10% IDDS Corpus fund 20% Normal Interest Indonesian Visit	Total

National Institute of Technical Teachers Training and Research	I aramani, Chennai - 600 113	CORPUS FUND ACCOUNT

Receipts & Payments Account for the Financial Year 2017-18

2016-17			2,293,817.00	2,293,817.00
2017-18		1,190,000.00	1,364,419.00	2,554,419.00
PAYMENTS		NITTR Transfer	CLOSING BALANCE: Cash at Bank	Total
2016-17	1,771,571.00	159,200.00 204,800.00 76,993.00 81,253.00		2,293,817.00
2017-18	2,293,817.00	72000.00 115200.00 73402.00		2,554,419.00
RECEIPTS	OPENING BALANCE: Cash at Bank	IDDS Corpus fund 10% IDDS Corpus fund 20% Normal Interest Indonesian Visit		Total

### NATIONAL INSTITUTE OF TECHINCAL TEACHERS TRAINING AND RESEARCH TARAMANI, CHENNAI – 600 113

### SWAYAM ACCOUNT

SWAYAM PROJECT ACCOUNT

BALANCE SHEET AS AT MARCH 31, 2018

×

.

4

i.

49,500,000.00 2,255,334.00

SWAYAM PROJECT ACCOUNT

## INCOME AND EXPENDITURE ACCOUNT FOR THE YEAR ENDED 31.03.2018

Expenditure	Amount	Income	Amount
Project Expenses	2,240,856.00		
Remuneration Paid	412,868.00	SB Interest	1.113.174.00
Fravelling expenses	584,152.00	Misc Receipts	2,914.00
Honorarium Paid	26,181.00		
General Expenses	54,461.00	Excess of Expenditure over income	2,255,334.00
	52,564.00		
Misc Expenses	340.00		
Total	3,371,422.00	Total	3,371,422.00

SWAYAM PROJECT ACCOUNT

## RECEIPTS AND PAYMENTS ACCOUNT FOR THE FINANCIAL YEAR 2017-18

Receipts	Amount	Payments	Amount
MHRD - GRANTS	49,500,000.00	49,500,000.00 Project Expenses	1,915,856.00
		Duties and Taxes	3,716.00
		Remuneration Paid	412,868.00
SB Interest	1,113,174.00	1,113,174.00 Travelling expenses	584,152.00
Misc Receipts	2,914.00	2,914.00 Honorarium Paid	26,181.00
		General Expenses	7,875.00
		Workshop	52,564.00
		Misc Expenses	340.00
		Sundry Creditors	367,870.00
		Fixed Assets	
		Equipments	581,414.00
		Cash in Hand	38,000.00
		Cash at Bank	46,625,252.00
TOTAL	50,616,088.00	TOTAL	50.616.088.00

70